



Welcome to the NEFF COLLECTION

Designed with individuality at the core, to give NEFF customers the freedom to reflect their character in the kitchen.

This range of Flex Design appliances features exciting handles and side trims in four distinctive colours, to give kitchens the individual style that we know customers want. This range allows for the trims on the appliances to truly reflect style and accents across the kitchen – matching taps, handles, lighting and soft furnishings to create a kitchen that is not only beautifully designed, but truly reflects each customer's style and character.


This NEFF Collection brochure details the beautiful Flex Design ranges available with inspirational imagery and links to our website, where you can see the range brought to life. It is also a reference guide in how to navigate and how to order from the Flex Design range.







All NEFF Collection appliances come with 5 Years Warranty.



that's as unique as you are.

At NEFF, we believe that openness is the key to everything creative. It's a mindset that we share with other open-minded and free-spirited hobby chefs and food lovers all around the world. People with an insatiable appetite for the extraordinary, and a constant craving for the unconventional – in and outside the kitchen. People that would always choose individuality over conformity.



- The new NEFF Flex Design trim allows you to add the accent trim to the Angled Glass Chimney hood, extending the accent colour across the kitchen.
- Introducing the Twist Pad Flex® to accent the colour on the Induction Hob control. On selected models the Twist Pad Flex® can also be used to control the oven.
- The NEFF Flex trim can also be added as a side strip to the Induction Hob to further complement the range.

Open for CHARACTER

Flex Design

Choose a finishing touch to match your kitchen's aesthetic – now and later!

Seamless Combination with Flex Design - watch your favourite appliances blend together seamlessly. Flex Design makes it simple to go from Brushed Bronze to Anthracite Grey. Choose your preferred colour at the time of purchase and swap it out later for a seamless blend without replacing your appliances. Twist Pad Flex® sold separately for ovens and built-in coffee machine.



Cooking is a sensual activity. The cook must be able to feel it all – from the texture of the food to the control over their instruments. Intuitively and instinctively to always stay in touch with what you are doing, we have now found a way for you to unleash your flow freely on multiple appliances: the magnetic Twist Pad Flex® ensures a precise and easy operation on your hob – but also on your oven and coffee machine. Just snap it on intuitively*.

Open for

INTUITION

Activate your desired cooking zone on your hob by tilting and choose your power level by rotating this genius button. The light around the Twist Pad Flex® indicates the status of your cooking zone, whether it is heating or not. So whether brewing a cup of coffee or baking a birthday cake, the Twist Pad Flex® is ready to dial your appliance up a notch, so that you can control your appliances reliably and comfortably.



Home Connect

Get more with Home Connect

Be inspired and reduce food waste with free recipes in the Home Connect app and with our recipe partners. Achieving perfect results has never been easier. With Oven Assistant, simply use the Home Connect app or ask Alexa to find the perfect setting for your dish. For regularly used programmes, save these as favourites for super quick, convenient access, so you can concentrate on your cooking. Stay better connected with your guests with oven control and monitoring via smartphone, voice or smartwatch. No more dashing back and forth to the kitchen!

Flex Control

Your appliances should work the way you cook - not the other way around. With Flex Control, your appliances adjust to your personal preferences.

Whether you swipe and tap the TFT Touch Control or guide a Twist Pad Flex®* into place, the high resolution interface adapts automatically. Full Touch 3 display featuring the largest 6.8" Full Touch TFT display offers the flexibility to operate the appliance with the Twist Pad Flex®* enabling ultimate flexibility and complete control while cooking the way you like. It also works on the coffee machine or you can operate this and all our appliances using the Home Connect app to make your favourite coffee. Operate your coffee machine intuitively with the Twist Pad Flex®*.


Open for PERSONALISED STYLE

Flex Trim finishes

It's details that make us special. Individual. Unmistakable. We believe your kitchen should be, too. That's why we've made it possible to personalise your appliances with the new NEFF Flex Design: interchangeable design elements such as handles and side trims in four distinctive colours for your oven, hood, hob, coffee machine and even your Twist Pad Flex®. Look forward to a Deep Black, Brushed Bronze, Metallic Silver or Anthracite Grey. And because kitchens grow and tastes change, the choice is also flexible. Simply swap out the design elements to suit your new style giving each appliance a lifetime of great taste.







Anthracite Grey

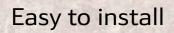
Metallic Silver





Deep Black





With Flex Design change is really easy: you can simply swap out design elements on your own, anytime you want to fit your new style.

Scan this code to view a video to see how to install and change the Flex Design trims.









Throughout this brochure we have used the Brushed Bronze images – follow this link to our webpage to see the other colours brought to





OPEN FOR

INSPIRATION

Create a mood board to match your favourite trim to other kitchen accessories.





The seamless combination FAMILY

The NEFF Flex Design range is not only available in four distinctive colours but the new seamless combination strips are available in seven lengths to allow for the ultimate in personalised installation solutions. Perfect when curating solutions, with a beautiful design aesthetic. These sizes allow for new combinations: stack a compact and a microwave, a single oven and a small warming drawer, or even two single ovens in a tall bank – the flexibility on installations has so many more possibilities.

There are 7 stackable sizes and within each you can have a variety of combinations to suit your cooking style.





Fascia Display Types HIERARCHY

Introducing our high resolution TFT touch screens. These screens show crystal clear graphics and are intuitive and responsive to touch. Aligned to the Collections, the screen size will vary from the largest 6.8" screen on our N90 Full Touch 3 screen, to the generous 3.1" screen on the N70 Full Touch 1 screen – all offering the same Touch Screen control. The N90 Full Touch 3 6.8" screen also features room for two Twist Pad Flex®, one on either side of the interface, enabling ultimate flexibility and complete control while cooking.

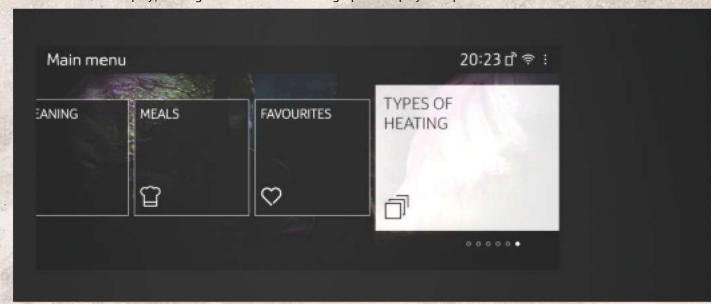
N90 - Full Touch 3 - Shown here with Twist Pad Flex® in place

Full Touch Control display; 6.8" high resolution TFT colour graphics display. Display compatible with up to 2 Twist Pad Flex®*.

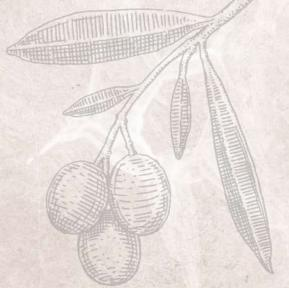


N90 - Full Touch 3 - Shown here in Full Touch mode

Full Touch Control display; 6.8" high resolution TFT colour graphics display. Compatible with Twist Pad Flex®.

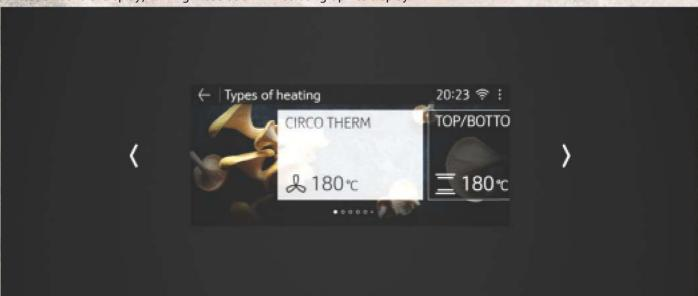


^{*}The NEFF Twist Pad Flex® is an optional additional accessory that needs to be purchased separately. Full details are in the specification tables.



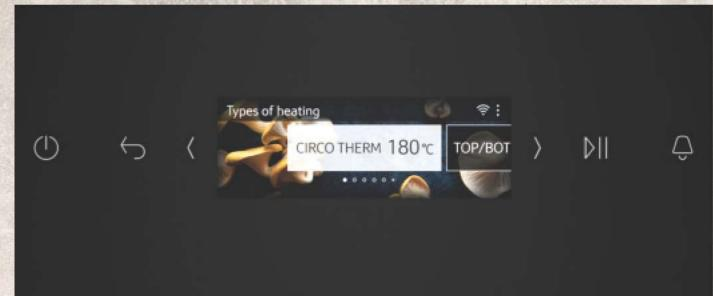
N90 - Full Touch 2

Full Touch Control display; 4.1" high resolution TFT colour graphics display.



N70 - Full Touch 1

Full Touch Control display; 3.7" high resolution TFT colour graphics display.





Open for a personal TOUCH - OR A TWIST

To twist or not to twist - the choice is yours!

With Flex Control, your appliance adapts to you! Whether you swipe and tap the TFT Touch Control or guide a Twist Pad Flex® into place, the high-resolution interface adapts automatically. The premium Full Touch 3 - 6.8" surface also features room for two Twist Pad Flex®, one on either side of the interface, enabling ultimate flexibility and complete control while cooking. *Twist Pad Flex® sold separately.

Below is an illustration of how the addition of the Twist Pad Flex® alters the controls.



Full Touch 3 – shown as Full Touch

Shown here in Full Touch mode – where by tapping or swiping the screen the functions and temperature are set.



Full Touch 3 – shown with one Twist Pad Flex®

Shown here with one Twist Pad Flex®. This can be placed on the right or the left of the display. By adding the Twist Pad Flex®, you can control the appliance using the dial and touch to set the functions and temperature.



Full Touch 3 – shown with two Twist Pad Flex®

Shown here with two Twist Pad Flex® on the display panel. By adding two Twist Pad Flex® the operating panel will change to Classic Mode and the functions and temperature will be set using the dial functionality of the Twist Pad Flex®.

Ultimate FLAVOUR AND TEXTURE

Cooking with steam isn't just cooking with steam, its temperature, volume and the precise moment it hits your food all play an important role in flavour and texture. This NEFF range has a variety of steam options to suit every cooking style.

Vario Steam®

Family feasts, cooked to perfection.

Vario Steam® gives dishes just the right amount of moisture by adding steam at three intensity levels, meaning all your dishes retain their gorgeous colour and flavour. A low level is perfect if you're reheating a dish you've cooked earlier, and a higher level is great for baking bread.



Intensive Steam (Full Steam)

Intensify flavours and preserve nutrients.

Experience Intensive Steam with the new Intensive Steam feature with 120°C heat that retains your ingredients' nutrients and taste, for deliciously moist and flavoursome results. The fixed water tank makes operation and refilling a breeze*.



Sous Vide

For an explosion of flavour.

Discover new flavours and textures with Sous Vide. Vacuum sealing your favourite meats, fruits, fish or vegetables and then using the Sous Vide setting to steam them at low temperatures allows them to retain their most natural and intense flavours. From tender salmon to juicy corn on the cob, each dish remains a pure delight. And for a special touch, you can quickly sear meats before serving to give them a mouthwatering crust!



How to order with FLEX **DESIGN**

Our introduction to Flex Design within the NEFF Collection has tried to inspire you with all the possibilities that this new NEFF Collection brings you.

The ability to customise appliances to your customers' needs while offering all the fantastic features and functions that NEFF delivers. The following chapters focus on the detail of how exactly you go about ordering and installing these appliances.



Customise to your style

Customising your appliance to match your kitchen is a concept that allows you to match oven trims and selected surface cooking and hoods to match the colours in the kitchen. Every appliance detailed in the next section is available in all four Flex Design trims.



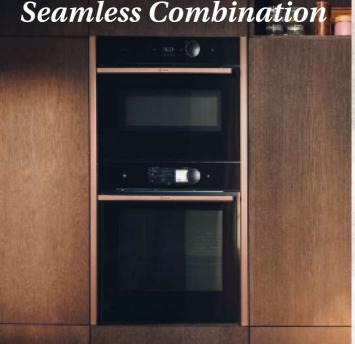
Perfect alignment

Perfect alignment horizontally and vertically

The range has been considered to give perfect alignment across the value classes and all configurations are available in every colour.



Seamless Combination



Step-by-step approach to ordering

Whether you are ordering a single appliance or a suite of appliances to seamlessly combine vertically and horizontally, the following section will guide you through the process.

- If ordering single appliances, our step-by-step guide details the ordering process.
- If ordering multiple appliances to combine seamlessly, this process is also detailed.
- The guide navigates you, in a clear way, through the model codes to include when ordering.
- At the end of the seamless combination section we have included furniture installation guides.
- Further details on installation and colours can be seen by scanning our QR code where we will host videos online.



To make the ordering of the Flex Design range easy, this page shows the stages in ordering a single appliance or a suite of appliances to install seamlessly. The follow pages are an extensive guide with codes and installation apertures for furniture.

The way the concept works single appliance

Our Flex Design concept is designed to build the appliance to the individual design requirement. The appliance is "blank" - choose the appliance you want to specify and then add the Flex Design trims in the chosen colour to create the final product. The Flex Design trim includes the handle and the side trim to the personalised colour required.

Follow the three easy steps below to configure your desired

Flex Design Trim is available in four distinctive

Grey



single appliance. 1

CHOOSE YOUR FLEX DESIGN TRIM

Bronze

STEP 3 YOUR COMPLETE SET READY TO

Silver



CHOOSE YOUR APPLIANCE

Full Touch 3 appliance operates as a Full Touch interface. An optional one or two Twist Pad Flex® can be added to enable dial control. See page 17 for more details.

Blank Appliance Model Number:

N90 FULL TOUCH 3 - 6.8" DISPLAY APPLIANCES



Flex Design Trim Model Numbers: Z9060BY0 + Z9801TWBY0 Twist Pad Flex®



Complete Appliance Model Numbers: B69VY7MY0 + Z9060BY0 + Z9801TWBY0



Blank Appliance Model Number:



Flex Design Trim Model Number:




Complete Appliance Model Numbers: B69FS5CY0A + Z9060BY0

The way the concept works combining multiple appliances

Consideration has been made when installing the appliances seamlessly and the NEFF Collection Range of Flex Design appliances allows for more freedom when combining appliances. In the same way as choosing a single appliance, when you want to combine them the process is the same but you need to find the right installation trim that matches your combination (see variations on pages 28-45).

Configure your desired seamless combination following the three easy steps below. Some combinations require additional installation accessories fully detailed in this section.



Twist Pad Flex® is an additional accessory for N90 Full Touch 3 display appliances only.




¹Appliance examples shown with Brushed Bronze Flex Design Trim.

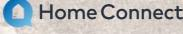
²The Intermediate platform is required when installing an oven on top of another oven and is a Required Accessory.

Flex Design Oven Range

All single ovens have:

- Slide and Hide® with Soft Open / Close door and rotating handle
- Multipoint Temperature Probe
- 1 pair Telescopic Rails
- Circo Therm®
- Home Connect









FULL TOUCH 3 -6.8" FULL TOUCH TFT DISPLAY

*Optional Twist Pad Flex® can be installed on Full Touch 3 only



B69FY5CX0

• 23 Functions • Intensive Steam - with fixed



B69VY7MY0

• 20 Functions • Vario Steam® Pyrolytic



B69CY7MY0

• 14 Functions Pyrolytic



FULL TOUCH 2 -4.1" FULL TOUCH TFT DISPLAY



B69FS5CY0A

• 24 Functions • Intensive Steam



B69VS7MY0A

• 21 Functions • Vario Steam® Pyrolytic



B69CS7MY0B

• 14 Functions • Pyrolytic



FULL TOUCH 1 - N70 3.7" FULL TOUCH TFT DISPLAY



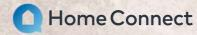
B59CR7KY0B

• 14 Functions • Pyrolytic

DISPLAY TYPE	14CM DRAWERS		29CM DRAWER
	VACUUM DRAWER	WARMING DRAWER	WARMING DRAWER
All drawers have: • Push / pull opening • 6 temperature settings	N29XA11Y1	N29HA11Y1B	N29HA11Y2

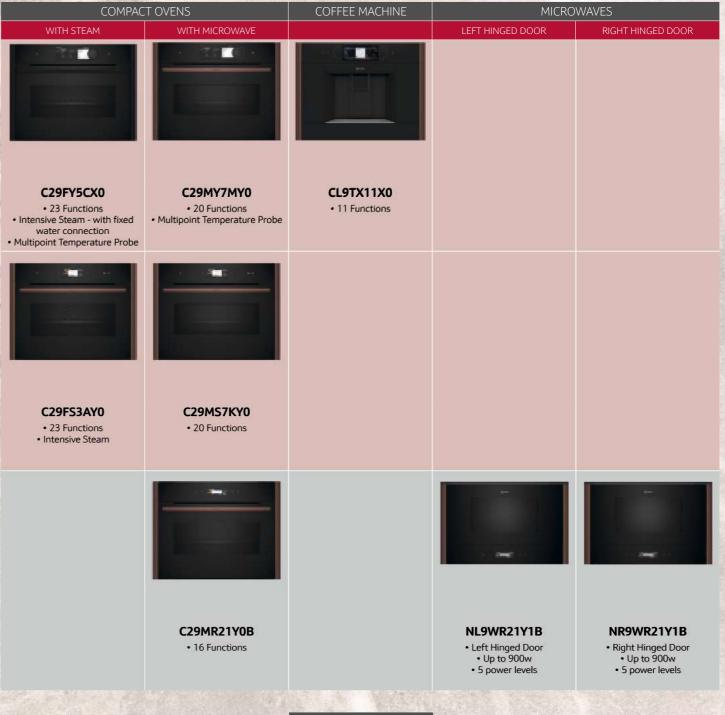
All compact ovens have:

- · Soft Open / Close door
- 1 pair Telescopic Rails
- Home Connect



All microwaves have:

- Up to 900w
- 5 power levels





Your guide to ordering a Single **Appliance with Flex Design**

Single Ovens

Flex Design pack includes Single Oven Side Trims and Handle for 60cm NEFF Collection Flex Design Oven.

STEP 1 CHOOSE Y	STEP 1 CHOOSE YOUR SINGLE OVEN			STEP 2 CHOOSE YOUR FLEX DES	SIGN TRIM
Collection	Display Size	Oven Type	Model Number	Finish	Model Number
N90	Full Touch 3	Slide and Hide [®] Single Pyrolytic Oven with Vario Steam [®]	B69VY7MY0	Anthracite Grey	Z9060AY0
N90	Full Touch 3	Slide and Hide® Single Pyrolytic Oven	B69CY7MY0		
N90	Full Touch 3	Slide and Hide® Single Oven with Intensive Steam	B69FY5CX0	Brushed Bronze	Z9060BY0
N90	Full Touch 2	Slide and Hide® Single Pyrolytic Oven with Vario Steam®	B69VS7MY0A		
N90	Full Touch 2	Slide and Hide® Single Pyrolytic Oven	B69CS7MY0B	Deep Black	Z9060DY0
N90	Full Touch 2	Slide and Hide® Single Oven with Intensive Steam	B69FS5CY0A	Metallic Silver	79060MY0
N70	Full Touch 1	Slide and Hide® Single Pyrolytic Oven	B59CR7KY0B	Pictanic Silver	230001110

COMPLETED APPLIANCE



Model shown: B69VY7MY0 Single Oven Z9060BY0 Flex Design Trim

Compact Ovens

Flex Design pack includes Compact Oven Side Trim and Handle for 45cm NEFF Collection Flex Design Oven.

STEP 1 CHOOSE YOUR COMPACT OVEN			STEP 2 CHOOSE YOUR FLEX DES	SIGN TRIM	
Collection	Display Size	Oven Type	Model Number	Finish	Model Number
N90	Full Touch 3	Compact Oven with Intensive Steam	C29FY5CX0	Anthracite Grey	Z9045AY0
N90	Full Touch 3	Compact Oven with Microwave	C29MY7MY0	Brushed Bronze	79045BY0
N90	Full Touch 2	Compact Oven with Intensive Steam	C29FS3AY0		
N90	Full Touch 2	Compact Oven with Microwave	C29MS7KY0	Deep Black	Z9045DY0
N70	Full Touch 1	Compact Oven with Microwave	C29MR21Y0B	Metallic Silver	Z9045MY0



C29FY5CX0 Compact Oven Z9060BY0 Flex Design Trim

Microwaves

Flex Design pack includes 38cm Microwaves Side Trim for NEFF Collection Flex Design Microwave.

STEP 1 CHOOSE YOUR MICROWAVE OVEN			STEP 2 CHOOSE YOUR FLEX DES	SIGN TRIM		
Collection	Display Size	Oven Type	Model Number	Finish	Model Number	
NIZO	Full Taurah 1	38cm Microwave Oven - Left Hinged Door		NII OWD 21V/1D	Anthracite Grey	Z9038AY0
N70	Full Touch 1		5	Brushed Bronze	Z9038BY0	
N70	38cm Microwave Full Touch 1 Oven - Right Hinged		NR9WR21Y1B	Deep Black	Z9038DY0	
1470	Tull TouCIT I	uch 1 Oven - Right Hinged Ni Door		Metallic Silver	Z9038MY0	



Model shown: NL9WR21Y1B Microwave

Coffee Machine

Flex Design pack includes Coffee Machine Side Trims for NEFF Collection Flex Design Coffee Machine.

	STEP 1 CHOOSE YOUR COFFEE MACHINE			STEP 2 CHOOSE YOUR FLEX DES	SIGN TRIM	
	Collection	Display Size	Coffee Machine Model Type Number		Finish	Model Number
					Anthracite Grey	ZC045AY0
	Compact Coffee N90 Full Touch 3 Machine - Left Hinged Door	CL9TX11X0	Brushed Bronze	ZC045BY0		
			CL91X11X0	Deep Black	ZC045DY0	
					Metallic Silver	ZC045MY0

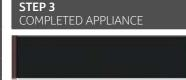


CL9TX11X0 Coffee Machine ZC045BY0 Flex Design Trim

14cm Warming/Vacuum Drawers

Flex Design pack includes 14cm Side Trims for NEFF Collection 14cm Drawers.

STEP 1 CHOOSE YOUR DRAWER			STEP 2 CHOOSE YOUR FLEX DES	SIGN TRIM
Collection	Drawer Type	Model Number	Finish	Model Number
NI00 /70	N90/70 14cm Vacuum Drawer	N29XA11Y1	Anthracite Grey	Z9014AY0
1190/70			Brushed Bronze	Z9014BY0
NO0/70	/70 1/ Mr D	N29HA11Y1B	Deep Black	Z9014DY0
1190/70	N90/70 14cm Warming Drawer		Metallic Silver	Z9014MY0



Model shown: N29XA11Y1 14cm Drawer Z9014BY0 Flex Design Trim

29cm Warming Drawer

Flex Design pack includes 29cm Side Trims for NEFF Collection 29cm Drawer.

STEP 1 CHOOSE Y	OUR DRAWER	STEP 2 CHOOSE YOUR FLEX DES	SIGN TRIM	
Collection	Drawer Type	Model Number	Finish	Model Number
		N39HA11Y1B	Anthracite Grey	Z9029AY0
N90/70	20cm Warming Drawer		Brushed Bronze	Z9029BY0
1190/70	29cm Warming Drawer		Deep Black	Z9029DY0
			Metallic Silver	Z9029MY0



Model shown: N39HA11Y1B 29cm Drawer Z9029BY0 Flex Design Trim

Twist Pad Flex® is an additional accessory for N90 Full Touch 3 display appliances only.



Your Guide To Cooking Seamless Combination Flex Design

The Flex Design range of Seamless Combination strips means there are many more ways to combine appliances. There are 7 strips and for some of the strips there are several combinations available. This following section includes the detail required to install every combination available.

Once a combination has been decided with the customer, this guide will navigate you through the aperture that this size will fit (line drawings and installation follow this section). For each combination we have included the guide to ordering.

Once you have decided what to combine and the installation you would like - find the illustrated example and choose the appliances - detailed alongside the illustration. Then choose the Flex Design trim in the chosen colour - each trim is configured with the correct amount of side trims and handles.

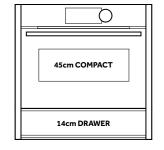
When the installation involves stacking an oven on another oven or compact oven, you require an intermediate shelf - code supplied. Finally if on selected Full Touch 3 models you want to add an optional Twist Pad Flex® then the codes are available.



60cm Trim - Compact Oven and Drawer

45cm Compact oven installed with a 14cm drawer

STEP 1 CHOOSE YOUR COMPLETED COMBINATION



STEP 2 SUITABLE APPLIANCES

ı	CHOOSE YOUR COMPACT OVEN				
	Collection	Display Size	Compact Oven Type	Model Number	
	N90	Full Touch 3 Display	Compact Oven with Intensive Steam	C29FY5CX0	
	N90	Full Touch 3 Display	Compact Oven with Microwave	С29МҮ7МҮ0	
	N90	Full Touch 2 Display	Compact Oven with Intensive Steam	C29FS3AY0	
	N90	Full Touch 2 Display	Compact Oven with Microwave	C29MS7KY0	
	N70	Full Touch 1 Display	Compact Oven with Microwave	C29MR21Y0B	

CHOOSE YOUR DRAWER		
Collection	Drawer Type	Model Number
N90 / N70	14cm Vacuum Drawer	N29XA11Y1
N90 / N70	14cm Warming Drawer	N29HA11Y1B

STEP 3 CHOOSE YOUR FLEX DESIGN TRIM. TRIM INCLUDES 2 X 60CM SIDE TRIMS AND 1 HANDLE

CHOOSE YOUR FLEX DESIGN TRIM

Finish

Model
Number

Anthracite Grey

Brushed Bronze

Deep Black

Metallic Silver

Z9060MY0

Z9060MY0

OPTIONAL ACCESSORY

Twist Pad Flex® is an additional accessory for Full Touch 3 appliances.

Finish Model Number

Anthracite Grey Z9801TWAY0

Brushed Bronze Z9801TWBY0

Deep Black Z9801TWDY0

Metallic Silver Z9801TWMY0

SUMMARY ORDER...

TO ACHIEVE THIS INSTALLATION ORDER THE FOLLOWING SUITE OF MODEL CODES

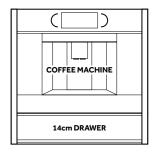
To combine a Full Touch 3 Flex Design Compact Oven with Microwave with a 14cm Drawer in Brushed Bronze with one optional Twist Pad Flex[®] order:

C29MY7MY0 Compact Oven
N29HA11Y1B 14cm Drawer
Z9060BY0 Flex Design Trim
Z9801TWBY0 Twist Pad Flex®
(optional)

60cm Trim - Coffee Machine and Drawer

Coffee machine installed with 14cm drawer combination. The coffee machine requires an alternative 14cm warming drawer to install seamlessly - full details below.

STEP 1 CHOOSE YOUR COMPLETED COMBINATION



STEP 2 SUITABLE APPLIANCES

CHOOSE YOUR O	OMPACT OVEN		
Collection	Display Size	Compact Oven Type	Model Number
N90	Full Touch 3	Compact Coffee Machine - Left Hinged Door	CL9TX11X0

CHOOSE YOUR DRAWER		
Collection	Drawer Type	Model Number
N90 / N70	14cm Warming Drawer. For Seamless Installation with Coffee machine only.	N29HA11Y2

PLUS REQUIRED ACCESSORY Accessory For Coffee ZC060TY0

STEP 3

CHOOSE YOUR FLEX DESIGN TRIM. TRIM INCLUDES 2 X 60CM SIDE TRIMS

CHOOSE YOUR FLEX DESIGN TRIM		
Finish	Model Number	
Anthracite Grey	ZC060AY0	
Brushed Bronze	ZC060BY0	
Deep Black	ZC060DY0	

Metallic Silver

ZC060MY0

SUMMARY ORDER...

TO ACHIEVE THIS INSTALLATION ORDER THE FOLLOWING SUITE OF MODEL CODES

To combine a Coffee machine with a 14cm Drawer in Brushed Bronze order:

CL9TX11X0 **Coffee Machine** N29HA11Y2

14cm Warming

Drawer

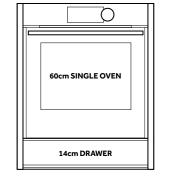
ZC060TY0 **Accessory for** installation

ZC060BY0 Flex Design Trim

75cm Trim – Single Oven and Drawer

60cm Single oven installed with 14cm drawer combination.

STEP 1 CHOOSE YOUR COMPLETED COMBINATION



STEP 2 SUITABLE APPLIANCES

CHOOSE YOUR SINGLE OVEN Display Size Model Number Collection Compact Oven Type Slide and Hide® Single Pyrolytic Oven with Vario B69VY7MY0 N90 Full Touch 3 N90 Full Touch 3 Slide and Hide® Single Pyrolytic Oven B69CY7MY0 Full Touch 3 Slide and Hide® Single Oven with Intensive Steam B69FY5CX0 N90 Slide and Hide® Single Pyrolytic Oven with Vario B69VS7MY0A Full Touch 2 Slide and Hide® Single Pyrolytic Oven B69CS7MY0B N90 Full Touch 2 Full Touch 2 Slide and Hide® Single Oven with Intensive Steam B69FS5CY0A B59CR7KY0B Full Touch 1 Slide and Hide® Single Pyrolytic Oven

CHOOSE YOUR DRAWER Model Drawer

	Type	Number
N90 / N70	14cm Vacuum Drawer	N29XA11Y1
N90 / N70	14cm Warming Drawer	N29HA11Y1B

STEP 3

CHOOSE YOUR FLEX DESIGN TRIM. TRIM INCLUDES 2 X 75CM SIDE TRIMS AND 1 HANDLE.

CHOOSE YOUR FLEX DESIGN TRIM

Finish	Model Number
Anthracite Grey	Z9075AY0
Brushed Bronze	Z9075BY0
Deep Black	Z9075DY0
Metallic Silver	Z9075MY0

OPTIONAL ACCESSORY

Twist Pad Fley® is an additiona

accessory for Full Touch 3 appliances.		
Finish	Model Number	
Anthracite Grey	Z9801TWAY0	
Brushed Bronze	Z9801TWBY0	
Deep Black	Z9801TWDY0	
Metallic Silver	Z9801TWMY0	

SUMMARY ORDER...

TO ACHIEVE THIS INSTALLATION ORDER THE FOLLOWING SUITE OF MODEL CODES

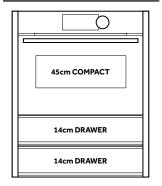
To combine a single oven with a 14cm drawer in Deep Black order:

B69FS5CY0A Single Oven N29HA11Y1B 14cm drawer Z9075DY0 Flex Design Trim

75cm Trim – Compact Oven and 2 x Drawers

60cm Single oven installed with 29cm drawer combination.

STEP 1 CHOOSE YOUR COMPLETED COMBINATION



STEP 2 SUITABLE APPLIANCES

CHOOSE YOUR COMPACT OVEN			
Collection	Display Size	Compact Oven Type	Model Number
N90	Full Touch 3	Compact Oven with Intensive Steam	C29FY5CX0
N90	Full Touch 3	Compact Oven with Microwave	С29МҮ7МҮ0
N90	Full Touch 2	Compact Oven with Intensive Steam	C29FS3AY0
N90	Full Touch 2	Compact Oven with Microwave	C29MS7KY0
N70	Full Touch 1	Compact Oven with Microwave	C29MR21Y0B

CHOOSE Y	CHOOSE YOUR DRAWER		
Collection	Drawer Type	Model Number	
N90 / N70	14cm Vacuum Drawer	N29XA11Y1	
N90	14cm Warming Drawer	N29HA11Y1B	

OPTIONAL ACCESSORY

Twist Pad Flex® is an additional

accessory for Full Touch 3 appliances. Model Number Z9801TWAY0 Anthracite Grey Brushed Bronze Z9801TWBY0 Z9801TWDY0 Deep Black Z9801TWMY0 Metallic Silver

CHOOSE YOUR FLEX DESIGN TRIM. TRIM INCLUDES – 2 X 75CM SIDE TRIMS AND 1 HANDLE

STEP 3

CHOOSE YOUR FLEX DESIGN TRIM		
Finish	Model Number	
Anthracite Grey	Z9075AY0	
Brushed Bronze	Z9075BY0	
Deep Black	Z9075DY0	
Metallic Silver	Z9075MY0	

To install a Compact oven and two 14cm drawers in Deep Black order:

B69FY5CX0

N29HA11Y1

SUMMARY ORDER...

FOLLOWING SUITE OF MODEL CODES

Compact Oven 14cm Warming

Drawer

N29XA11Y2 14cm Vacuum

TO ACHIEVE THIS INSTALLATION ORDER THE

Drawer

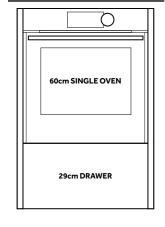
Z9075DY0 Flex Design Trim

In this installation the Vacuum drawer must always be installed at the bottom of the stack

88cm Trim - Single Oven and 29cm Drawer

60cm Single oven installed with 29cm drawer combination.

STEP 1 CHOOSE YOUR COMPLETED COMBINATION



STEP 2 SUITABLE APPLIANCES

CHOOSE Y	OUR SINGLE OVEN		
Collection	Display Size	Compact Oven Type	Model Number
N90	Full Touch 3	Slide and Hide® Single Pyrolytic Oven with Vario Steam®	B69VY7MY0
N90	Full Touch 3	Slide and Hide® Single Pyrolytic Oven	B69CY7MY0
N90	Full Touch 3	Slide and Hide® Single Oven with Intensive Steam	B69FY5CX0
N90	Full Touch 2	Slide and Hide® Single Pyrolytic Oven with Vario Steam®	B69VS7MY0A
N90	Full Touch 2	Slide and Hide® Single Pyrolytic Oven	B69CS7MY0B
N90	Full Touch 2	Slide and Hide® Single Oven with Intensive Steam	B69FS5CY0A
N70	Full Touch 1	Slide and Hide® Single Pyrolytic Oven	B59CR7KY0B

CHOOSE YOUR DRAWERS Model Collection 29cm Warming Drawer N39HA11Y1B N90 / N70

STEP 3

CHOOSE YOUR FLEX DESIGN TRIM. TRIM INCLUDES 2 X 88CM SIDE TRIMS AND 1 HANDLE.

CHOOSE VOLIR ELEX DESIGN TRIM

CHOOSE TOOKTEEN DESIGN TRIM		
Finish	Model Number	
Anthracite Grey	Z990AAY0	
Brushed Bronze	Z990ABY0	
Deep Black	Z990ADY0	
Metallic Silver	Z990AMY0	

OPTIONAL ACCESSORY

Twist Pad Flex $^{\odot}$ is an additional accessory for Full Touch 3 appliances.		
Finish Model Number		
Anthracite Grey	Z9801TWAY0	
Brushed Bronze	Z9801TWBY0	
Deep Black	Z9801TWDY0	
Metallic Silver	Z9801TWMY0	

SUMMARY ORDER...

TO ACHIEVE THIS INSTALLATION ORDER THE FOLLOWING SUITE OF MODEL CODES

To install a single oven and a deep 29cm warming drawer order in Metallic Silver order:

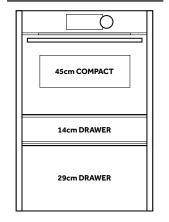
B59CR7KY0B Single Oven N39HA11Y1B 29cm Warming Drawer

Z990AMY0 Flex Design Trim

88cm Trim - Compact Oven, 14cm Drawer and 29cm Drawer

Compact oven installed with a 14cm warming drawer and a 29cm warming drawer.

STEP 1 CHOOSE YOUR COMPLETED COMBINATION



STEP 2SUITABLE APPLIANCES

CHOOSE YOUR COMPACT OVEN				
Collection	Display Size	Compact Oven Type	Model Number	
N90	Full Touch 3	Compact Oven with Intensive Steam	C29FY5CX0	
N90	Full Touch 3	Compact Oven with Microwave	C29MY7MY0	
N90	Full Touch 2	Compact Oven with Intensive Steam	C29FS3AY0	
N90	Full Touch 2	Compact Oven with Microwave	C29MS7KY0	
N70	Full Touch 1	Compact Oven with Microwave	C29MR21Y0B	

CHOOSE YOUR DRAWERS Collection Drawer Type Model Number N90 / N70 14cm Vacuum N29XA11Y1 N90 / N70 14cm Warming N29HA11Y1B N90 / N70 29cm Warming Drawer N39HA11Y1B

Within this combination the 29cm and 14cm can also be done with the 14cm drawer on the bottom - please refer to p.48 for full details. If installing the 14cm vacuum drawer it must be the bottom appliance.

STEP 3

CHOOSE YOUR FLEX DESIGN TRIM. TRIM INCLUDES – 2 X 88CM SIDE TRIMS AND 1 HANDLE.

CHOOSE YOUR FLEX DESIGN TRIM		
Finish	Model Number	
Anthracite Grey	Z990AAY0	
Brushed Bronze	Z990ABY0	
Deep Black	Z990ADY0	
Metallic Silver	Z990AMY0	

OPTIONAL ACCESSORY

Twist Pad Flex® is an additional accessory for Full Touch 3 appliances.

Finish Model Number

Anthracite Grey Z9801TWAY0

Brushed Bronze Z9801TWBY0

Deep Black Z9801TWDY0

Metallic Silver Z9801TWMY0

SUMMARY ORDER...

TO ACHIEVE THIS INSTALLATION ORDER THE FOLLOWING SUITE OF MODEL CODES

To install a Compact Oven with a 14cm Warming Drawer and a 29cm Warming Drawer with Brushed Bronze trim order:

C29FY5CX0 Compact Oven N29HA11Y1 14cm Warming

Drawer

N39HA11Y1B 29cm Warming

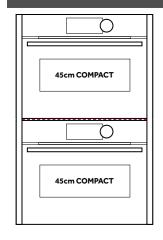
Drawer

Z990ABY0 Flex Design Trim

90cm Trim - 2x Compact Ovens

2x 45cm Compact ovens.

STEP 1 CHOOSE YOUR COMPLETED COMBINATION



STEP 2SUITABLE APPLIANCES

CHOOSE YOUR COMPACT OVEN			
Collection	Display Size	Compact Oven Type	Model Number
N90	Full Touch 3	Compact Oven with Intensive Steam	C29FY5CX0
N90	Full Touch 3	Compact Oven with Microwave	C29MY7MY0
N90	Full Touch 2	Compact Oven with Intensive Steam	C29FS3AY0
N90	Full Touch 2	Compact Oven with Microwave	C29MS7KY0
N70	Full Touch 1	Compact Oven with Microwave	C29MR21Y0B

PLUS REQUIRED PLATFORM

When installing an oven on top of an oven this requires an intermediate platform.

Intermediate Platform Z11SZ00X1

STEP 3

CHOOSE YOUR FLEX DESIGN TRIM. TRIM INCLUDES – 2 X 90CM SIDE TRIMS AND 1 HANDLE

CHOOSE YOUR FLEX DESIGN TRIM

Finish Model Number Anthracite Grey Z990BAY0 Brushed Bronze Z990BBY0

Deep Black

Metallic Silver

Metallic Silver

OPTIONAL ACCESSORY

Z990BDY0

Z990BMY0

Z9801TWMY0

Twist Pad Flex® is an additional accessory for Full Touch 3 appliances.

Finish Model Number

Anthracite Grey Z9801TWAY0

Brushed Bronze Z9801TWBY0

Deep Black Z9801TWDY0

SUMMARY ORDER...

TO ACHIEVE THIS INSTALLATION ORDER THE FOLLOWING SUITE OF MODEL CODES

To order 2 Compact Ovens in Deep Black order:

C29FS3AY0	Compact Oven
C29MS7KY0	Compact Oven
Z11SZ00X1	Intermediate
	Platform

Z990BDY0 Flex Design Trim

98cm Trim - Microwave, Compact Oven and Drawer

38cm Microwave installed with a 45cm compact oven and 14cm drawer combination.

STEP 1 CHOOSE YOUR COMPLETED COMBINATION

38cm MICROWAVE

45cm COMPACT

14cm DRAWER

 \bigcirc

STEP 2 SUITABLE APPLIANCES

Hinged Door

CHOOSE Y	CHOOSE YOUR COMPACT OVEN			
Collection Display Compact Model Size Oven Type Number				
N90	Full Touch	Compact Oven with Intensive Steam	C29FY5CX0	
N90	Full Touch	Compact Oven with Microwave	C29MY7MY0	
N90	Full Touch 2	Compact Oven with Intensive Steam	C29FS3AY0	
N90	Full Touch 2	Compact Oven with Microwave	C29MS7KY0	
N70	Full Touch	Compact Oven with Microwave	C29MR21Y0B	

CHOOSE YOUR DRAWER Collection Drawer Type Model Number N90 / N70 14cm Vacuum Drawer N29XA11Y1 N90 / N70 14cm Warming Drawer N29HA11Y1B

PLUS REQUIRED PLATFORM Intermediate Platform Z11SZ00X1

STEP 3

CHOOSE YOUR FLEX DESIGN TRIM. TRIM INCLUDES – 2 X 98CM SIDE TRIMS AND 1 HANDLE

CHOOSE YOUR FLEX DESIGN TRIM		
Finish	Model Number	
Anthracite Grey	Z9098AY0	
Brushed Bronze	Z9098BY0	
Deep Black	Z9098DY0	
Metallic Silver	Z9098MY0	

OPTIONAL ACCESSORY

Twist Pad Flex® is an additional accessory for Full Touch 3 appliances.

Finish Model Number

Anthracite Grey Z9801TWAY0

Brushed Bronze Z9801TWBY0

Deep Black Z9801TWDY0

Metallic Silver Z9801TWMY0

SUMMARY ORDER...

TO ACHIEVE THIS INSTALLATION ORDER THE FOLLOWING SUITE OF MODEL CODES

To install a 38cm microwave with a compact oven and 14cm drawer in Anthracite Grey order:

NL9WR21Y1B 38cm Microwave C29MR21Y0B Compact Oven N29HA11Y1B 14cm Warming Drawer

Z11SZ00X1 Intermediate

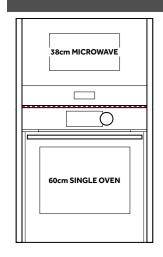
Platform

Z9098AY0 Flex Design Trim

98cm Trim - Microwave and Single Oven

38cm Microwave installed with 60cm single oven combination.

STEP 1 CHOOSE YOUR COMPLETED COMBINATION



36 neff-home.com/uk/

STEP 2SUITABLE APPLIANCES

CHOOSE YOUR MICROWAVE OVEN			
Collection	Display Size	Microwave Oven Type	Model Number
N70	Full Touch 1	38cm Microwave Oven - Left Hinged Door	NL9WR21Y1B
N70	Full Touch	38cm Microwave Oven - Right Hinged Door	NR9WR21Y1B

Collection	Display Size	Compact Oven Type	Model Number
N90	Full Touch	Compact Oven with Intensive Steam	C29FY5CX0
N90	Full Touch	Compact Oven with Microwave	С29МҮ7МҮ0
N90	Full Touch 2	Compact Oven with Intensive Steam	C29FS3AY0
N90	Full Touch 2	Compact Oven with Microwave	C29MS7KY0
N70	Full Touch	Compact Oven with Microwave	C29MR21Y0B

CHOOSE YOUR COMPACT OVEN

PLUS REQUIRED PLATFORM

Intermediate Platform Z11SZ00X1

51	EΡ	3			
C	NOSE	VOI	IR	FΙ	F

CHOOSE YOUR FLEX DESIGN TRIM. TRIM INCLUDES – 2 X 73.5CM SIDE TRIMS AND 1 HANDLE

CHOOSE YOUR FLEX DESIGN TRIM			
Finish	Model Number		
Anthracite Grey	Z9098AY0		
Brushed Bronze	Z9098BY0		
Deep Black	Z9098DY0		
Metallic Silver	Z9098MY0		

OPTIONAL ACCESSORY

Twist Pad Flex® is an additional accessory for Full Touch 3 appliances.

Finish Model Number

Anthracite Grey Z9801TWAY0

Brushed Bronze Z9801TWBY0

Deep Black Z9801TWDY0

Metallic Silver Z9801TWMY0

SUMMARY ORDER...

TO ACHIEVE THIS INSTALLATION ORDER THE FOLLOWING SUITE OF MODEL CODES

To order a 38cm Microwave and a Single Oven in Deep Black order:

NR9WR21Y1B 38cm Microwave B59CR7KY0B Single Oven Z11SZ00X1 Intermediate Platform

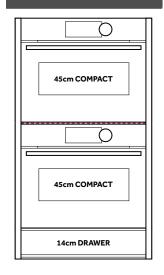
Z9098DY0 Flex Design Trim

Metallic Silver Z9801TWMY0

105cm Trim – 2 x Compact Ovens and Drawer

2 x 45cm Compact ovens installed with a 14cm drawer combination.

STEP 1 CHOOSE YOUR COMPLETED COMBINATION



STEP 2 SUITABLE APPLIANCES

CHOOSE YOUR COMPACT OVEN			
Collection	Display Size	Compact Oven Type	Model Number
N90	Full Touch 3	Compact Oven with Intensive Steam	C29FY5CX0
N90	Full Touch 3	Compact Oven with Microwave	C29MY7MY0
N90	Full Touch 2	Compact Oven with Intensive Steam	C29FS3AY0
N90	Full Touch 2	Compact Oven with Microwave	C29MS7KY0
N70	Full Touch 1	Compact Oven with Microwave	C29MR21Y0B

CHOOSE YOUR DRAWER Collection Drawer Type Model Number N90 / N70 14cm Vacuum N29XA11Y1 N90 / N70 14cm Warming N29HA11Y1B

PLUS REQUIRED PLATFORM

Intermediate Platform Z11SZ00X1

STEP 3

CHOOSE YOUR FLEX DESIGN TRIM. TRIM INCLUDES – 2 X 105CM SIDE TRIMS AND 2 HANDLES

CHOOSE YOUR FLEX DESIGN TRIM		
Finish	Model Number	
Anthracite Grey	Z9105AY0	
Brushed Bronze	Z9105BY0	
Deep Black	Z9105DY0	
Metallic Silver	Z9105MY0	

OPTIONAL ACCESSORY

Twist Pad Flex® is an additional accessory for Full Touch 3 appliances.

Finish Model Number

Anthracite Grey Z9801TWAY0

Brushed Bronze Z9801TWBY0

Deep Black Z9801TWDY0

Metallic Silver Z9801TWMY0

SUMMARY ORDER...

TO ACHIEVE THIS INSTALLATION ORDER THE FOLLOWING SUITE OF MODEL CODES

To install 2 compact ovens and a 14cm warming drawer in Deep Black order:

C29FY5CX0	Compact Oven
C29MY7MY0	Compact Oven
N29HA11Y1B	14cm Warming Drawer

Z11SZ00X1 Intermediate

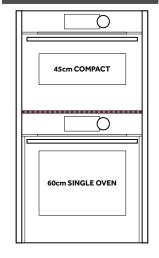
Platform

Z9105DY0 Flex Design Trim

105cm Trim - Compact Oven and Single Oven

45cm Compact oven installed with 60cm single oven combination.

STEP 1 CHOOSE YOUR COMPLETED COMBINATION



STEP 2SUITABLE APPLIANCES

CHOOSE YOUR COMPACT OVEN				
Collection	Display Compact Model Size Oven Type Number			
N90	Full Touch	Compact Oven with Intensive Steam	C29FY5CX0	
N90	Full Touch	Compact Oven with Microwave	C29MY7MY0	
N90	Full Touch 2	Compact Oven with Intensive Steam	C29FS3AY0	
N90	Full Touch 2	Compact Oven with Microwave	C29MS7KY0	
N70	Full Touch 1	Compact Oven with Microwave	C29MR21Y0B	

CHOOSE FOOR SHIGEE OVER			
Collection	Display Size	Compact Oven Type	Model Number
N90	Full Touch 3	Slide and Hide [®] Single Pyrolytic Oven with Vario Steam [®]	B69VY7MY0
N90	Full Touch 3	Slide and Hide [®] Single Pyrolytic Oven	B69CY7MY0
N90	Full Touch 3	Slide and Hide® Single Oven with Intensive Steam	B69FY5CX0
N90	Full Touch 2	Slide and Hide [®] Single Pyrolytic Oven with Vario Steam [®]	B69VS7MY0A
N90	Full Touch 2	Slide and Hide [®] Single Pyrolytic Oven	B69CS7MY0B
N90	Full Touch 2	Slide and Hide [®] Single Oven with Intensive Steam	B69FS5CY0A
N70	Full Touch 1	Slide and Hide [®] Single Pyrolytic Oven	B59CR7KY0B

CHOOSE YOUR SINGLE OVEN

Intermediate Platform Z11SZ00X1

PLUS REQUIRED PLATFORM

SI	ΕP	3			
CHC) OSF	VOI.	IR F	IFX	Г

Metallic Silver

CHOOSE YOUR FLEX DESIGN TRIM. TRIM INCLUDES – 2 X 105CM SIDE TRIMS AND 2 X HANDLES

CHOOSE YOUR FLEX DESIGN TRIM

Finish Model Number Anthracite Grey Z9105AY0 Brushed Bronze Z9105BY0 Deep Black Z9105DY0

OPTIONAL ACCESSORY

Z9105MY0

Twist Pad Flex® is an additional accessory for Full Touch 3 appliances.

Finish Model Number

Anthracite Grey Z9801TWAY0

Brushed Bronze Z9801TWBY0

Deep Black Z9801TWDY0

Metallic Silver Z9801TWMY0

SUMMARY ORDER...

TO ACHIEVE THIS INSTALLATION ORDER THE FOLLOWING SUITE OF MODEL CODES

To install a compact oven with a single oven order in Brushed Bronze order:

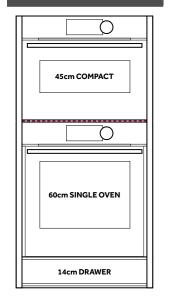
C29FS3AY0 Compact Oven B69CS7MY0B Single Oven Z11SZ00X1 Intermediate Platform

Z9105BY0 Flex Design Trim

120cm A Trim – Compact Oven, Single Oven and Drawer

A Compact oven with a single oven and a 14cm drawer.

STEP 1 CHOOSE YOUR COMPLETED COMBINATION



STEP 2 SUITABLE APPLIANCES

CHOOSE YOUR COMPACT OVEN				
Collection	Display Size	Compact Oven Type	Model Number	
N90	Full Touch	Compact Oven with Intensive Steam	C29FY5CX0	
N90	Full Touch	Compact Oven with Microwave	C29MY7MY0	
N90	Full Touch 2	Compact Oven with Intensive Steam	C29FS3AY0	
N90	Full Touch 2	Compact Oven with Microwave	C29MS7KY0	
N70	Full Touch	Compact Oven with Microwave	C29MR21Y0B	

CHOOSE YOUR SINGLE OVEN				
Collection	Collection Display Compact Size Oven Type			
N90	Full Touch 3	Slide and Hide [®] Single Pyrolytic Oven with Vario Steam [®]	B69VY7MY0	
N90	Full Touch 3	Slide and Hide [®] Single Pyrolytic Oven	В69СҮ7МҮ0	
N90	Full Touch 3	Slide and Hide® Single Oven with Intensive Steam	B69FY5CX0	
N90	Full Touch 2	Slide and Hide [®] Single Pyrolytic Oven with Vario Steam [®]	B69VS7MY0A	
N90	Full Touch 2	Slide and Hide [®] Single Pyrolytic Oven	B69CS7MY0B	
N90	Full Touch 2	Slide and Hide® Single Oven with Intensive Steam	B69FS5CY0A	
N70	Full Touch 1	Slide and Hide [®] Single Pyrolytic Oven	B59CR7KY0B	

CHOOSE YOUR DRAWER Collection Drawer Type Model Number N90 / N70 14cm Vacuum N29XA11Y1 N90 / N70 14cm Warming Drawer N29HA11Y1B

PLUS REQUIRED PLATFORM		
Intermediate Platform	Z11SZ00X	

STEP 3

CHOOSE YOUR FLEX DESIGN TRIM. TRIM INCLUDES – 2 X 120CM SIDE TRIMS AND 2 HANDLES

CHOOSE YOUR FLEX DESIGN TRIM			
Finish	Model Number		
Anthracite Grey	Z912AAY0		
Brushed Bronze	Z912ABY0		
Deep Black	Z912ADY0		
Metallic Silver	Z912AMY0		

OPTIONAL ACCESSORY

Twist Pad Flex® is an additional

accessory for Full Touch 3 appliances.		
Finish	Model Number	
Anthracite Grey	Z9801TWAY0	
Brushed Bronze	Z9801TWBY0	
Deep Black	Z9801TWDY0	
Metallic Silver	Z9801TWMY0	

SUMMARY ORDER...

TO ACHIEVE THIS INSTALLATION ORDER THE FOLLOWING SUITE OF MODEL CODES

To install a Compact oven, a Single oven and a 14cm Warming drawer in Brushed Bronze order:

C29MY7MY0	Compact Oven
B69FY5CX0	Single Oven
N29XA11Y1	14cm Vacuum
	Drawer

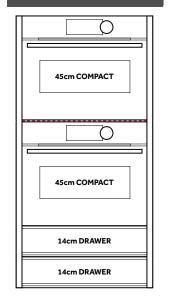
Z11SZ00X1	Intermediat
	Platform

Z912ABY0	Flex Design Tri	m

120cm A Trim – 2 x Compact Oven and 2 x Drawer

2 x Compact oven installed with 2 x 14cm drawer combination.

STEP 1 CHOOSE YOUR COMPLETED COMBINATION



STEP 2SUITABLE APPLIANCES

CHOOSE YOUR COMPACT OVEN

CHOOSE FOOR COLUMN OVER			
Collection	Display Size	Compact Oven Type	Model Number
N90	Full Touch 3	Compact Oven with Intensive Steam	C29FY5CX0
N90	Full Touch 3	Compact Oven with Microwave	C29MY7MY0
N90	Full Touch 2	Compact Oven with Intensive Steam	C29FS3AY0
N90	Full Touch 2	Compact Oven with Microwave	C29MS7KY0
N70	Full Touch 1	Compact Oven with Microwave	C29MR21Y0B

CHOOSE YOUR DRAWER Collection Drawer Type Model Number N90 / N70 14cm Vacuum Drawer N29XA11Y1 N90 / N70 14cm Warming N29HA11Y1B

PLUS REQUIRED PLATFORM			
Intermediate Platform Z11SZ00X1			

STEP 3

CHOOSE YOUR FLEX DESIGN TRIM. TRIM INCLUDES – 2 X 120CM SIDE TRIMS AND 2 HANDLES

CHOOSE YOUR FLEX DESIGN TRIM			
Finish	Model Number		
Anthracite Grey	Z912AAY0		
Brushed Bronze	Z912ABY0		
Deep Black	Z912ADY0		
Metallic Silver	Z912AMY0		

OPTIONAL ACCESSORY

Twist Pad Flex® is an additional

accessory for Full Touch 3 appliances.		
Finish	Model Number	
Anthracite Grey	Z9801TWAY0	
Brushed Bronze	Z9801TWBY0	
Deep Black	Z9801TWDY0	

Z9801TWMY0

Metallic Silver

SUMMARY ORDER...

TO ACHIEVE THIS INSTALLATION ORDER THE FOLLOWING SUITE OF MODEL CODES

2 x Compact Ovens and 2 x 14cm Drawers in Deep Black order:

C29FS3AY0	Compact Oven	
C29MS7KY0	Compact Oven	
N29HA11Y1B	14cm Warming Drawer	
N29XA11Y1	14cm Vacuum Drawer	
Z11SZ00X1	Intermediate Platform	
Z912ADY0	Flex Design Trim	
*In this installation the Vacuum drawer must always be installed		

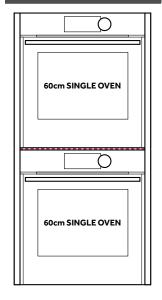
at the bottom of the stack*

120cm B Trim – 2 x Single Ovens

2x Single ovens installed.

STEP 1

CHOOSE YOUR COMPLETED COMBINATION



STEP 2 SUITABLE APPLIANCES

CHOOSE YOUR SINGLE OVEN			
Collection	Display Size	Compact Oven Type	Model Number
N90	Full Touch 3	Slide and Hide® Single Pyrolytic Oven with Vario Steam®	B69VY7MY0
N90	Full Touch 3	Slide and Hide® Single Pyrolytic Oven	B69CY7MY0
N90	Full Touch 3	Slide and Hide® Single Oven with Intensive Steam	B69FY5CX0
N90	Full Touch 2	Slide and Hide® Single Pyrolytic Oven with Vario Steam®	B69VS7MY0A
N90	Full Touch 2	Slide and Hide® Single Pyrolytic Oven	B69CS7MY0B
N90	Full Touch 2	Slide and Hide® Single Oven with Intensive Steam	B69FS5CY0A
N70	Full Touch 1	Slide and Hide® Single Pyrolytic Oven	B59CR7KY0B

STEP 3

CHOOSE YOUR FLEX DESIGN TRIM. TRIM INCLUDES – 2 X 120CM SIDE TRIMS AND 2 X HANDLES

CHOOSE YOUR FLEX DESIGN TRIM		
Finish	Model Number	
Anthracite Grey	Z912BAY0	
Brushed Bronze	Z912BBY0	
Deep Black	Z912BDY0	
M + II: C:I	70120141/0	

OPTIONAL ACCESSORY

Twist Pad Flex® is an additional accessory for Full Touch 3 appliances. Model Number Z9801TWAY0 Anthracite Grey

> Z9801TWBY0 79801TWDY0

79801TWMY0

SUMMARY ORDER...

TO ACHIEVE THIS INSTALLATION ORDER THE FOLLOWING SUITE OF MODEL CODES

To install 2 x Single Ovens with Metallic Silver Trim order:

B69VS7MY0A Single Oven B69CS7MY0B Single Oven Z11SZ00X1 Intermediate

Platform

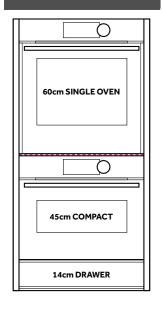
Z912AMY0 Flex Design Trim

120cm B Trim - Single Oven, Compact Oven and Drawer

Single oven with a compact oven and a 14cm drawer.

STEP 1

CHOOSE YOUR COMPLETED



STEP 2 SUITABLE APPLIANCES

CHOOSE YOUR SINGLE OVEN Model Display Compact Number Slide and Hide® Full Touch Single Pyrolytic N90 B69VY7MY0 Oven with Vario Steam® Slide and Hide® N90 B69CY7MY0 Single Pyrolytic Oven Slide and Hide® Full Touch Single Oven with B69FY5CX0 N90 Intensive Steam Slide and Hide® Full Touch Single Pyrolytic B69VS7MY0A Oven with Vario Steam® Slide and Hide® Full Touch B69CS7MY0B N90 Single Pyrolytic Full Touch N90 Single Oven with B69FS5CY0A Intensive Steam Slide and Hide® Single Pyrolytic B59CR7KY0B

CHOOSE YOUR COMPACT OVEN			
Collection	Display Size	Compact Oven Type	Model Number
N90	Full Touch	Compact Oven with Intensive Steam	C29FY5CX0
N90	Full Touch	Compact Oven with Microwave	С29МҮ7МҮ0
N90	Full Touch 2	Compact Oven with Intensive Steam	C29FS3AY0
N90	Full Touch 2	Compact Oven with Microwave	C29MS7KY0
N70	Full Touch	Compact Oven with Microwave	C29MR21Y0B

CHOOSE YOUR DRAWER Model Drawe Collection Numbe 14cm Vacuum N90 / N70 N29XA11Y1 14cm Warming N29HA11Y1B N90 / N70

PLUS REQUIRED PLATFORM

Z11SZ00X1

Intermediate Platform

PLUS REQUIRED PLATFORM			
Intermediate Platform Z11SZ00X1			

STEP 3

Deep Black Metallic Silver

CHOOSE YOUR FLEX DESIGN TRIM. TRIM INCLUDES – 2 X 120CM SIDE TRIMS AND 2 X HANDLES

CHOOSE YOUR FLEX DESIGN TRIM

Finish	Model Number
Anthracite Grey	Z912BAY0
Brushed Bronze	Z912BBY0
Deep Black	Z912BDY0
Metallic Silver	Z912BMY0

OPTIONAL ACCESSORY

Twist Pad Flex® is an additional accessory for Full Touch 3 appliances. Model Number Z9801TWAY0 Anthracite Grey Brushed Bronze Z9801TWBY0

Deep Black

Metallic Silver

Z9801TWDY0

Z9801TWMY0

SUMMARY ORDER...

TO ACHIEVE THIS INSTALLATION ORDER THE FOLLOWING SUITE OF MODEL CODES

To install a Single Oven, a compact oven with a 14cm Drawer in Anthracite Grey order:

B69CY7MY0 Single Oven C29MY7MY0 N29HA11Y1B Drawer

Compact Oven 14cm Warming

Z11SZ00X1

Intermediate **Platform**

Z912BAY0

Flex Design Trim

120cm B Trim - Compact, Drawer and Single Oven

Compact oven installed with 14cm drawer and single oven combination.

STEP 1 CHOOSE YOUR COMPLETED COMBINATION

45cm COMPACT 14cm DRAWER 60cm SINGLE OVEN

STEP 2 SUITABLE APPLIANCES

CHOOSE YOUR COMPACT OVEN			
Collection	Display Size	Compact Oven Type	Model Number
N90	Full Touch	Compact Oven with Intensive Steam	C29FY5CX0
N90	Full Touch	Compact Oven with Microwave	C29MY7MY0
N90	Full Touch 2	Compact Oven with Intensive Steam	C29FS3AY0
N90	Full Touch 2	Compact Oven with Microwave	C29MS7KY0
N70	Full Touch	Compact Oven with Microwave	C29MR21Y0B

CHOOSE YOUR SINGLE OVEN			
Collection	Display Size	Compact Oven Type	Model Number
N90	Full Touch 3	Slide and Hide [®] Single Pyrolytic Oven with Vario Steam [®]	B69VY7MY0
N90	Full Touch 3	Slide and Hide [®] Single Pyrolytic Oven	В69СҮ7МҮО
N90	Full Touch 3	Slide and Hide® Single Oven with Intensive Steam	B69FY5CX0
N90	Full Touch 2	Slide and Hide [®] Single Pyrolytic Oven with Vario Steam [®]	B69VS7MY0A
N90	Full Touch 2	Slide and Hide® Single Pyrolytic Oven	B69CS7MY0B
N90	Full Touch 2	Slide and Hide® Single Oven with Intensive Steam	B69FS5CY0A
N70	Full Touch 1	Slide and Hide [®] Single Pyrolytic Oven	B59CR7KY0B

CHOOSE YOUR DRAWER Collection Drawer Type Model Number N90 / N70 14cm Warming Drawer N29HA11Y1B

PLUS REQUIRED PLAT	FORM
Intermediate Platform	Z11SZ00X1

STEP 3

CHOOSE YOUR FLEX DESIGN TRIM. TRIM INCLUDES – 2 X 120CM SIDE TRIMS AND 2 X HANDLES

CHOOSE YOUR FLEX DESIGN TRIM		
Finish	Model Number	
Anthracite Grey	Z912BAY0	
Brushed Bronze	Z912BBY0	
Deep Black	Z912BDY0	
Metallic Silver	Z912BMY0	

OPTIONAL ACCESSORY

Twist Pad Flex® is an additional

accessory for Full Touch 3 appliances.		
Finish	Model Number	
Anthracite Grey	Z9801TWAY0	
Brushed Bronze	Z9801TWBY0	
Deep Black	Z9801TWDY0	
Metallic Silver	Z9801TWMY0	

SUMMARY ORDER...

TO ACHIEVE THIS INSTALLATION ORDER THE FOLLOWING SUITE OF MODEL CODES

To install a compact oven, a 14cm drawer, a single oven in Deep Black order:

C29MR21Y0B	Compact Oven
N29HA11Y1B	14cm Warming

Drawer

B59CR7KY0B Single Oven Z11SZ00X1 Intermediate

Platform

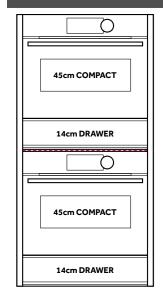
Z912BDY0 Flex Design Trim

120cm B Trim – 2 x Compact and 2 x Drawer

CHOOSE YOUR COMPACT OVEN

2 x Compact ovens installed with 2 x 14cm drawers.

STEP 1 CHOOSE YOUR COMPLETED COMBINATION



STEP 2SUITABLE APPLIANCES

Collection	Display Size	Compact Oven Type	Model Number
N90	Full Touch 3	Compact Oven with Intensive Steam	C29FY5CX0
N90	Full Touch 3	Compact Oven with Microwave	C29MY7MY0
N90	Full Touch 2	Compact Oven with Intensive Steam	C29FS3AY0
N90	Full Touch 2	Compact Oven with Microwave	C29MS7KY0
N70	Full Touch 1	Compact Oven with Microwave	C29MR21Y0B

CHOOSE YOUR DRAWER		
Collection	Drawer Type	Model Number
N90 / N70	14cm Vacuum Drawer	N29XA11Y1
N90 / N70	14cm Warming Drawer	N29HA11Y1B

PLUS REQUIRED PLAT	FORM
Intermediate Platform	Z11SZ00X1

STEP 3

CHOOSE YOUR FLEX DESIGN TRIM. TRIM INCLUDES – 2 X 120CM SIDE TRIMS AND 2 HANDLES

CHOOSE FOUR FLEX DESIGN TRIM		
Finish	Model Number	
Anthracite Grey	Z912BAY0	
Brushed Bronze	Z912BBY0	
Deep Black	Z912BDY0	
Metallic Silver	Z912BMY0	

OPTIONAL ACCESSORY

Twist Pad Flex® is an additional

appliances.	Touch 5
Finish	Model Number
Anthracite Grey	Z9801TWAY0
Brushed Bronze	Z9801TWBY0
Deep Black	Z9801TWDY0
Metallic Silver	Z9801TWMY0

SUMMARY ORDER...

TO ACHIEVE THIS INSTALLATION ORDER THE FOLLOWING SUITE OF MODEL CODES

To install a Compact oven and a 14cm drawer on top of another compact oven and a 14cm drawer in Brushed Bronze order:

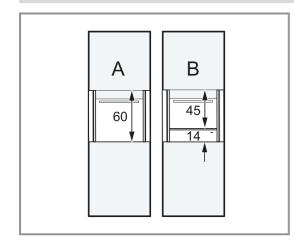
C29MS7KY0	Compact Oven
N29HA11Y1B	14cm Warming
	Drawer
C29FS3AY0	Compact Oven
N29XA11Y1	14cm Vacuum
	Drawer
Z11SZ00X1	Intermediate
	Platform
Z912BBY0	Flex Design Trim

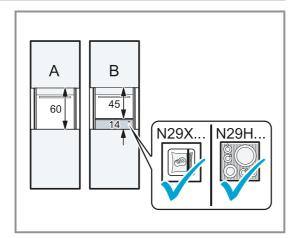
How to install your appliances

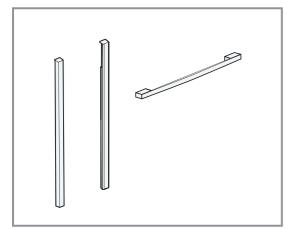
60cm Seamless Combination

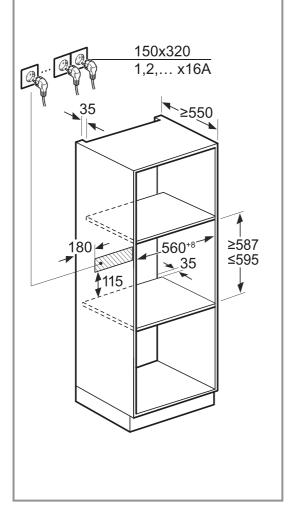








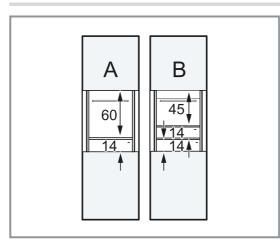


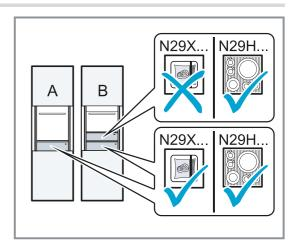


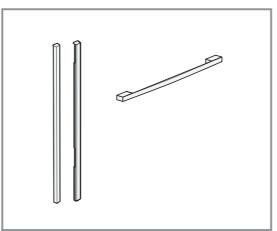
75cm Seamless Combination

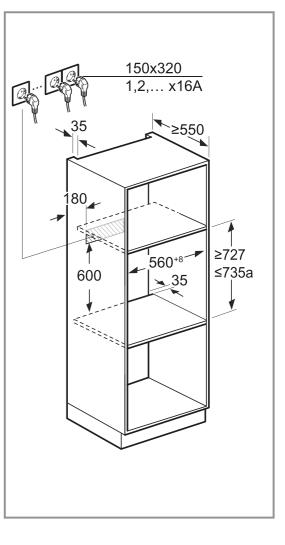








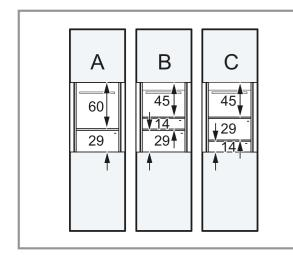


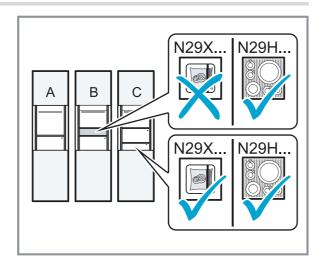


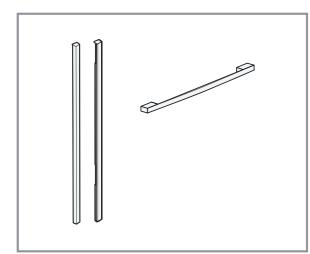
88cm Seamless Combination

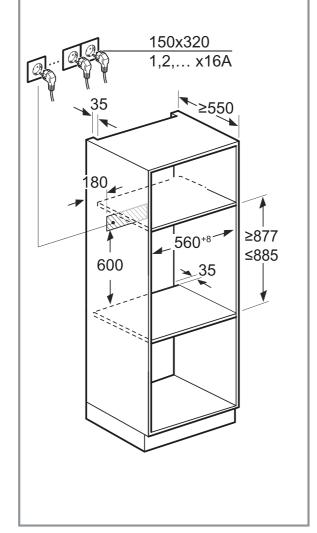








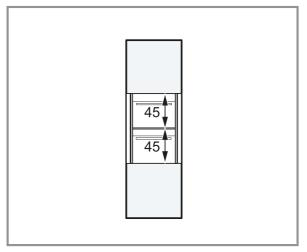


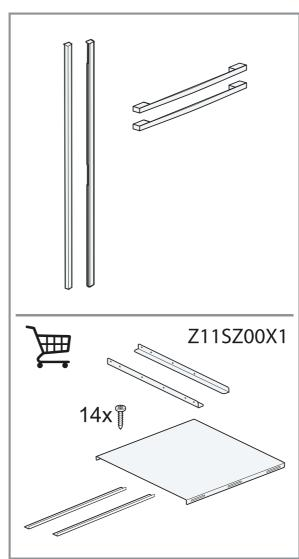


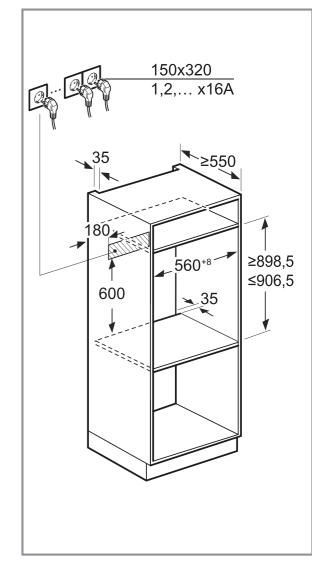
90cm Seamless Combination







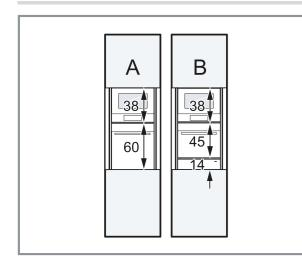


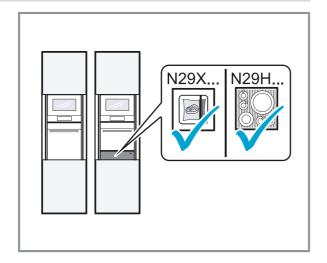


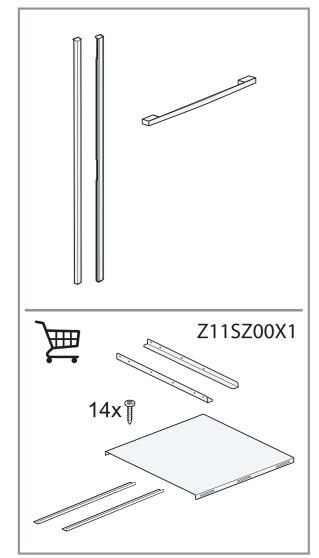
98cm Seamless Combination

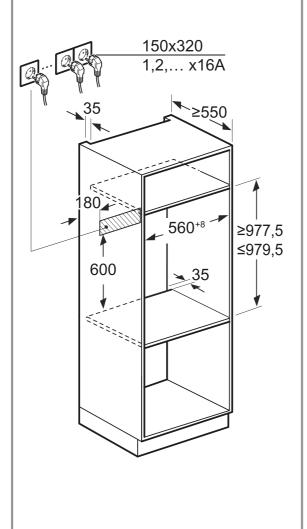








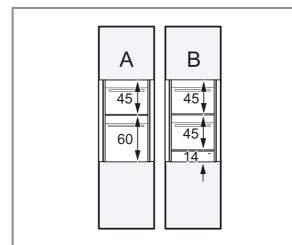


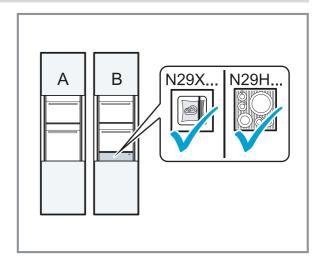


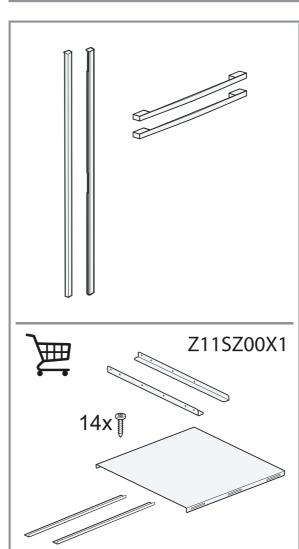
105cm Seamless Combination

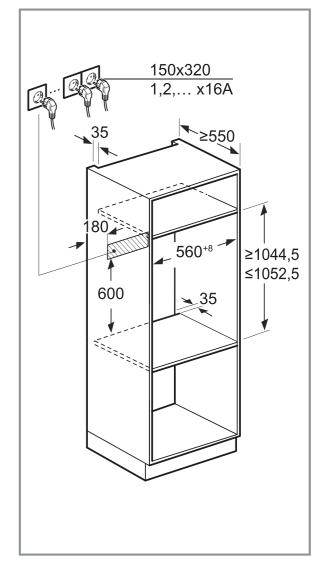








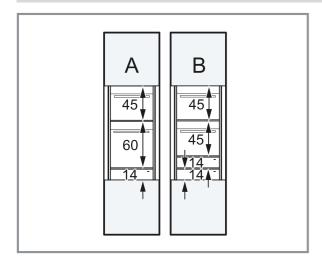


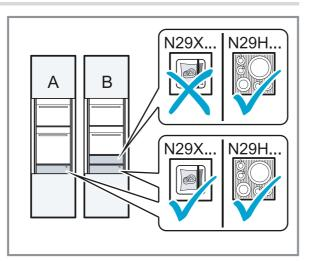


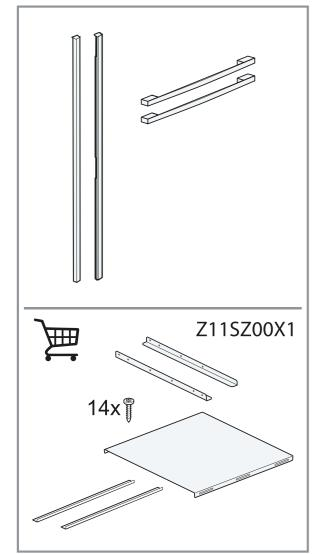
120cm A Seamless Combination

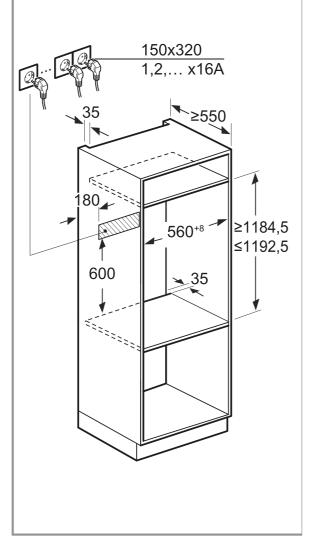








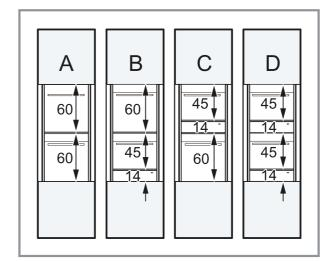


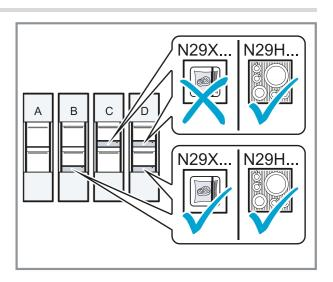


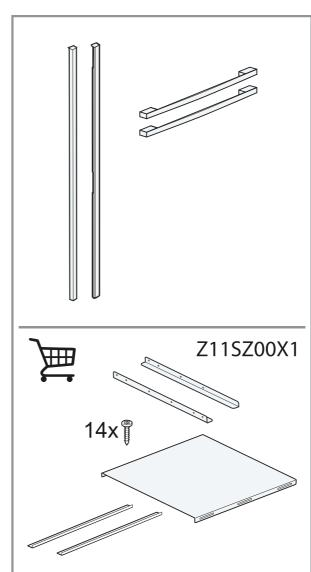
120cm B Seamless Combination

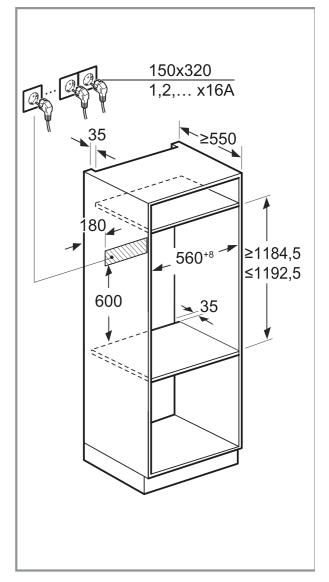




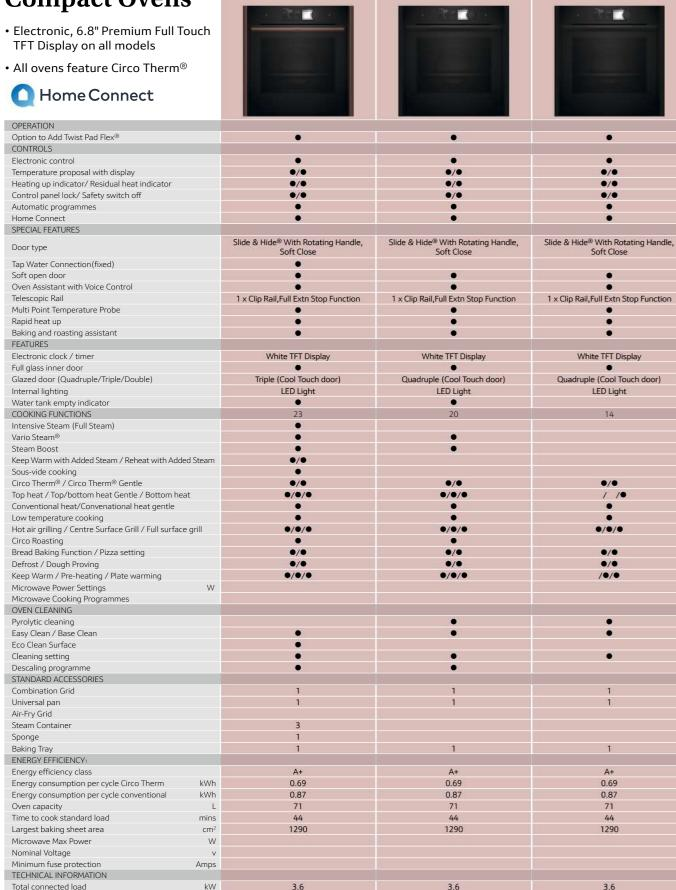








Flex Design N90 Full Touch 3 Single & Compact Ovens



INTENSIVE STEAM

B69FY5CX0 | N90

Multi Point Temperature Probe

23 functions, inc. Full Steam

Rotating handle

Soft open/close door

60CM SLIDE & HIDE® SINGLE OVEN

VARIO STEAM® / PYROLYTIC

B69VY7MY0 | N90

• 20 functions, inc. Vario Steam®

• Multi Point Temperature Probe

Rotating handle

Soft open/close door

PYROLYTIC

B69CY7MY0 | N90

• Multi Point Temperature Probe

• 14 functions

• Rotating handle • Soft open/close door

45CM COM	1PACT OVEN
INTENSIVE STEAM C29FY5CX0 N90	WITH MICROWAVE C29MY7MY0 N90
23 functions, inc. Full Steam Multi Point Temperature Probe Rotating handle Soft open/close door	20 functions, inc. Pyrolytic Multi Point Temperature Probe Rotating handle Soft open/close door
•	•
•	•
•/•	•/•
●/●	0/0
•/•	•/•
•	•
•	•
Drop Down Door, Soft Opening, Soft Closing	Drop Down Door, Soft Opening, Soft Closing
•	•
•	•
1 x Clip Rail, Full Extn Stop Function	1 x Clip Rail, Full Extn Stop Function
	•
•	•
White TFT Display	White TFT Display
Tritte it i Display	• Time it i bisplay
Triple (Cool Touch door)	Quadruple (Cool Touch door)
LED Light	LED Light
•	
23	20
•	
•	
•/•	
•/•	•/•
•/•	•/•
•	•
•	•
●/●/●	●/●/●
•	•
•/•	•/•
•/• •/•/•	•/• •/•/•
	90, 180, 360, 600, boost
	•
	•
•	•
2	
	₩ 0.
1	2
1	1
3	
A+	
0.73	
0.61	
	000
	900 220-240
16	16
to	10

FULLY AUTO CL9TX11X0 / N90

- Multiple international coffee variations
- Strength and aroma
 management
- management
 Left hinged door



OPERATION	
Option to Add Twist Pad Flex®	•
CONTROLS	
Electronic control	•
Water level indicator	•
Descaling indicator	•
Automatic Programmes	•
Child Safety	•
Child Lock	•
Home Connect	•
FEATURES	
Left-hand Door Hinge	•
Tap water connection	
Automatic milk amount detection	•
Height adjustable beverage outlet (max 15cm)	•
One Touch Double Cup	•
Illuminated coffee outlet, stage and	
interior	
Water Pump (19 bar pressure)	•
Ceram Drive	•
6 adjustable grinding degree settings	
(multi-level)	
30 min Auto-standby	•
FLAVOUR FEATURES	
Up to 29 Coffee Specialties	•
Coffee Pot Function	
Aroma Select	•
Warm milk	•
Milk froth	•
Hot water function	•
Adjustable milk ratio	•
Intelligent strength adjustment	•
Aroma Double Shot	•
CLEANING	13 117
Auto Milk Clean	•
Calc & Clean	•
Removable Brewing Unit	
Dishwasher Proof (bevarage outlet,	
drip tray/pans)	
Automatic reminder	
ACCESSORIES	
Test strip	•
Cleaning Tablets	•
Descaling Tablets	•
BRITA Intenza Water Filter	
Care set	
ENERGY EFFICIENCY	A*1 7
Nominal Voltage V	220-240
Total connected load kW	1.5
Mains Frequency Hz	50 / 60
TECHNICAL INFORMATION	1000000
Appliance Dimensions HxWxD mm	455x594x385
Mounted Dimensions HxWxD mm	449x558x376
Removable water tank L	2.4
Integrated milk container L	0.7
Bean container with aroma protection lid g	500
Cable length cm	170

Flex Design

Tick Design	B69FS5CY0A N90	B69VS7MY0A N90	B69CS7MY0B N90
N90 Full Touch 2	• 23 functions, inc. Full Steam	• 21 functions, inc. Vario Steam®	• 14 functions
Circal a 0	Rotating handle Soft open/close door	Rotating handle Soft open/close door	Rotating handle Soft open/close door
Single &	Soft open a close door	Sole open, close door	Sort open/ close door
Compact Ovens	1 - 1 - 12 - 12 - 12		
 Electronic, 4.1" Full Touch TFT Display on all models 	100		
\bullet All ovens feature Circo Therm $^{\tiny{\circledR}}$			
Home Connect		200	
CONTROLS		1967	
Electronic control Temperature proposal with display	•	•/•	•/•
Heating up indicator/ Residual heat indicator	•/•	•/•	•/•
Control panel lock/ Safety switch off	•/•	0/0	0/0
Automatic programmes	<u> </u>	•	•
Home Connect	•	•	•
SPECIAL FEATURES			
Door type	Slide & Hide® With Rotating Handle, Soft Close	Slide & Hide® With Rotating Handle, Soft Close	Slide & Hide® With Rotating Handle, Soft Close
Tap Water Connection(fixed)			
Soft open door	•	•	
Oven Assistant with Voice Control	•	•	•
Telescopic Rail	1 x Clip Rail, Full Extn Stop Function	1 x Clip Rail, Full Extn Stop Function	1 x Clip Rail, Full Extn Stop Function
Multi Point Temperature Probe Rapid heat up			
Baking and roasting assistant			i i
FEATURES			
Electronic clock / timer	White TFT Display	White TFT Display	White TFT Display
Full glass inner door	•	•	•
Glazed door (Quadruple/Triple/Double)	Triple (Cool Touch door)	Quadruple (Cool Touch door)	Quadruple (Cool Touch door)
Internal lighting	LED Light	LED Light	LED Light
Water tank empty indicator COOKING FUNCTIONS	23	21	14
Intensive Steam (Full Steam)	23	21	14
Vario Steam®	•	•	
Steam Boost	•	•	
Keep Warm with Added Steam / Reheat with Added Steam	•/•	•/	
Sous-vide cooking	•		
Circo Therm® / Circo Therm® Gentle	0/0	•/•	•/•
Top/bottom heat Gentle / Bottom heat	•/•/•	•/•/•	/ /•
Conventional heat/Convenational heat gentle Low temperature cooking		-	
Hot air grilling / Centre Surface Grill / Full surface grill	0/0/0	0/0/0	0/0/0
Circo Roasting	•	•	
Bread Baking Function / Pizza setting	•/•	•/•	●/●
Defrost / Dough Proving	●/●	●/●	/•
Keep Warm / Pre-heating / Plate warming	●/●/●	●/●/●	●/●/●
Microwave Power Settings W			
Microwave Cooking Programmes OVEN CLEANING			
Pyrolytic cleaning		•	•
Easy Clean / Base Clean	•	•	•
Eco Clean Surface	•		
Cleaning setting	•		•
Descaling programme			
STANDARD ACCESSORIES Combination Grid	1	2	2
Universal pan	1	1	1
Air-Fry Grid	. 1	1	-
Steam Container	3		
Sponge	1		
Baking Tray			
ENERGY EFFICIENCY			
Energy efficiency class	A+	A+	A+
Energy consumption per cycle Circo Therm kWh Energy consumption per cycle conventional kWh	0.69 0.87	0.69 0.87	0.69 0.87
Energy consumption per cycle conventional kWh Oven capacity L	71	71	71
Time to cook standard load mins	44	44	44
Largest baking sheet area cm ²	1290	1290	1290
Microwave Max Power W			
Nominal Voltage v			
Minimum fuse protection Amps			
TECHNICAL INFORMATION			

INTENSIVE STEAM

60CM SLIDE & HIDE® SINGLE OVEN

VARIO STEAM® / PYROLYTIC

PYROLYTIC


45CM COMPACT OVEN		
INTENSIVE STEAM	WITH MICROWAVE	
C29FS3AY0 N90	C29MS7KY0 N90	
23 functions, inc. Full Steam	20 functions, inc. Pyrolytic	
Soft open/close door	Soft open/close door	
A 1880 H	1 1 MED 1	
10.00	1000	
_		
• •/•	• •/•	
•/• •/•	•/• •/•	
•	•	
•		
Drop Down Door, Soft Opening, Soft Closing	Drop Down Door, Soft Opening, Soft Closing	
•	•	
1 x Clip Rail,Full Extn Stop Function	1 x Clip Rail, Full Extn Stop Function	
White TFT Display	White TFT Display	
Quadruple (Cool Touch door) LED Light	Quadruple (Cool Touch door) LED Light	
•		
23 •	20	
•		
•/•		
•/• •/•	•/• •/•	
•	•	
●/●/●	•/•/•	
• •/•	• •/•	
•/• •/•/•	•/• •/•/•	
	90, 180, 360, 600, boost	
•	·	
	•	
•		
1	1	
3		
1		
A+ 0.73		
0.61		
220-240	900 220-240	
16	16	
3.3	3.6	

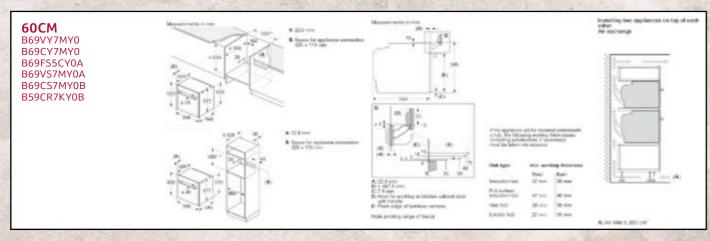
Total connected load

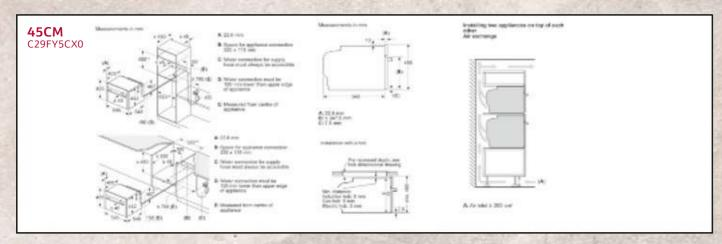
			the special country and the second	COSMONERATION OF THE PARTY OF T
	60CM SLIDE & HIDE®	45CM COMPACT		
Dian Darim NEA	SINGLE OVEN	OVEN —		CROWAVE
Flex Design N70	PYROLYTIC B59CR7KY0B	with MICROWAVE C29MR21Y0B	WITHOUT GRILL/LEFT OPENING	WITHOUT GRILL/RIGHT OPENING NR9WR21Y1B
Full Touch 1	N70	N70	NL9WR21Y1B N70	N70
	• 14 functions	• 20 functions	MW only, up to 900W MW	MW only, up to 900W M
Single Oven,	Manager Applications		output, 21L	output, 21L
Compact Oven	Rotating handle Soft open door	Soft open/close door	Left hinged door	Right hinged door
-	76-7-1			
& Microwaves Electronic, 3.7" Full Touch TFT Display on all models				
All ovens feature Circo Therm®				
Home Connect	N			
CONTROLS				
Electronic control	•	•	•	• 1
Temperature proposal with display	0/0	0/0	∀ ●	•
Heating up indicator/ Residual heat indicator Control panel lock/ Safety switch off	•/• •/•	●/●		
Automatic programmes		•	16	•
Home Connect	•	•		
SPECIAL FEATURES				
Door type	Slide & Hide® With Rotating Handle, Soft Close	Drop Down Door, Soft Opening, Soft Closing	Left hinged door	Right hinged door
Soft open door	•	•		
Oven Assistant with Voice Control	1 x Clip Rail, Full Extn Stop	1 x Clip Rail, Full Extn Stop		
Telescopic Rail	Function	Function		
Multi Point Temperature Probe				
Rapid heat up	•	•	70.	•
Baking and roasting assistant	•			
FEATURES Electronic clock / timer	White TFT Display	White TFT Display	TFT Display	TFT Display
Full glass inner door	Write IFI Display	Writte FFT Display	Tr i Display	TET Display
Glazed door (Quadruple/Triple/Double)	Quadruple (Cool Touch door)	Triple (Cool Touch door)	Double	Double
Internal lighting	LED Light	LED Light	LED Light	LED Light
Water tank empty indicator				
COOKING FUNCTIONS	14	16	1 heating mode	1 heating mode
Intensive Steam (Full Steam) Vario Steam®				
Steam Boost				
Keep Warm with Added Steam				
Reheat with Added Steam				
Sous-vide cooking				
Circo Therm® / Circo Therm® Gentle	•/•	•/•		
Top heat / Top/bottom heat Gentle / Bottom heat	/ /•	•/•		
Conventional heat/Convenational heat gentle	•	•		
Low temperature cooking	•	•		
Hot air grilling / Centre Surface Grill / Full surface qrill	●/●/●	●/●/●		
Circo Roasting		•		
Bread Baking Function / Pizza setting	•/•	•/•	112147	100
Defrost / Dough Proving	/•	/•	x3/	x3/
Keep Warm / Pre-heating / Plate warming Microwave Power Settings W	●/●/●	●/●/● 90, 180, 360, 600, boost	90, 180, 360, 600, boost	90, 180, 360, 600, boost
Microwave Power Settings W Microwave Cooking Programmes		90, 180, 300, 000, 000st	x3 Defrost, x4 Cooking	x3 Defrost, x4 Cooking
OVEN CLEANING				
Pyrolytic cleaning	•			
Easy Clean / Base Clean Eco Clean Surface	•		1.0	•
Cleaning setting	•	•		
Descaling programme				
		1		
Combination Grid	2			
Combination Grid Universal pan	1	1		
Combination Grid Universal pan ENERGY EFFICIENCY ₁	1	1		
Combination Grid Universal pan		1		
Combination Grid Universal pan ENERGY EFFICIENCY ₁ Energy efficiency class	1 A+	1		
Combination Grid Universal pan ENERGY EFFICIENCY: Energy efficiency class Energy consumption per cycle Circo Therm	A+ 0.69 0.87 71	1		
Universal pan ENERGY EFFICIENCY1 Energy efficiency class Energy consumption per cycle Circo Therm kWh Energy consumption per cycle conventional kWh Oven capacity L Time to cook standard load mins	1 A+ 0.69 0.87 71 44	1		
Combination Grid Universal pan ENERGY EFFICIENCY: Energy efficiency class Energy consumption per cycle Circo Therm kWh Energy consumption per cycle conventional kWh Oven capacity L Time to cook standard load mins Largest baking sheet area conventional cm²	A+ 0.69 0.87 71	900	900	am
Combination Grid Universal pan ENERGY EFFICIENCY: Energy efficiency class Energy consumption per cycle Circo Therm kWh Energy consumption per cycle conventional kWh Oven capacity L Time to cook standard load mins	1 A+ 0.69 0.87 71 44	900 220-240	900 220-240	900 220-240
Combination Grid Universal pan ENERGY EFFICIENCY: Energy efficiency class Energy consumption per cycle Circo Therm kWh Energy consumption per cycle conventional kWh Oven capacity L Time to cook standard load mins Largest baking sheet area cm² Microwave Max Power W	1 A+ 0.69 0.87 71 44	V V V V V V V V V V V V V V V V V V V		

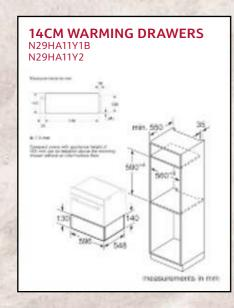
	29CM WARMING DRAWER	14CM WARMING DRAWER	14CM COFFEE WARMING DRAWER	14CM VACUUM DRAWER =
Flex Design	N39HA11Y1B N90 / N70	N29HA11Y1B N90 / N70	N29HA11Y2 N90 / N70	N29XA11Y1 N90 / N70
Warming Drawers &	29cm high Electronic touch control warming drawer	14cm high Electronic touch control warming drawer	14cm high Electronic touch control warming drawer	•14cm high • Vacuum drawer
Accessory	4 settings or 6 selectable temperature settings Timer Heated ceramic base	4 settings or 6 selectable temperature settings Timer Heated ceramic base	4 settings or 6 selectable temperature settings Timer Heated ceramic base	
Home Connect	Push/pull opening	Push/pull opening	 Push/pull opening This warming drawer is required when 	Push/pull opening
Vacuum drawer is does not have Home Connect.			installing the coffee machine seamlessly ZC060TY0 – Accessory for installation is also required	
CONTROLS				-
Electronic control	•	•	•	
FUNCTIONS Vacuum drawer				
Plate warming	•	•	•	
Hold Warm	•	•	•	
Defrost		•	•	
Low temperature cooking	•	•	•	
FEATURES				
Operating indicator light	•	•		•
Electronic control	•	•	•	•
Rotary temperature control dial				
Touch control	•	•	•	•
Number of temperature settings	4	4	4	120
Number of vacuum seal time settings				3
Number of vacuum sealing levels - bags /				3
Glass safety lid				•
Maximum temperature	80	80	80	
Minimum temperature	30	30	30	
Ceramic Glass Base	•	•	•	
DESIGN				
Install independently	•	•	6	•
Install with compact appliance	N70 / N90	N70 / N90	N70 / N90	N70 / N90
Install with a single oven	N70 / N90	N70 / N90	N70 / N90	N70 / N90
Push-Pull opening mechanism	• *	•	•	•
TECHNICAL INFORMATION				
	L 54	20	20	20
Interior drawer dimensions HxWxD mi	m 290x594x518mm	140x594x518	140x594x518	140x595x542
Cavity Volume	L			8
Installation in tall housing or under work surface	•	•	•	•
Maximum weight capacity	25	25	25	0.72
	W 0.82 A 10	0.82	0.82 10	0.32 6
	200	170	170	150
Cable length co	m 175	170	170	150
STANDARD ACCESSORIES		T	3 11	
Vacuuming platform				
External vacuuming adaptor, hose & plugs				•
Sample vacuuming bags				•
Antislip mat				

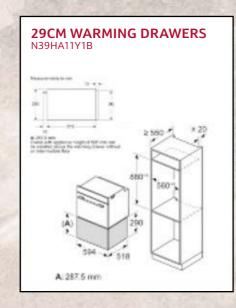
NEFF Collection Ovens



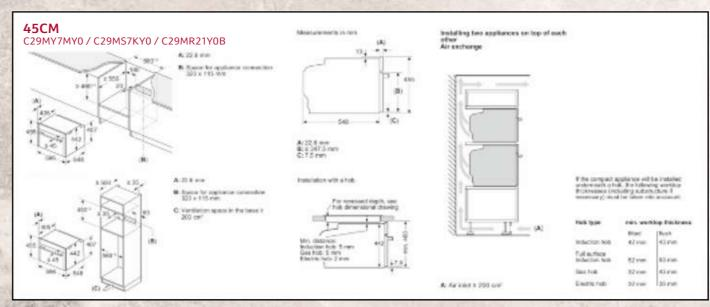


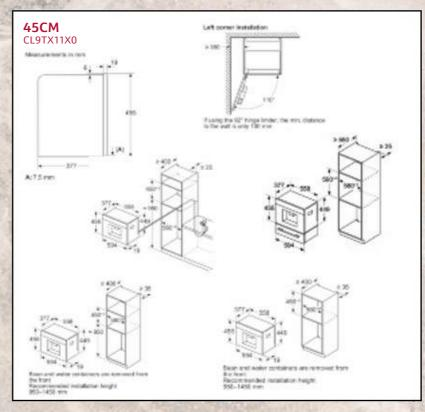


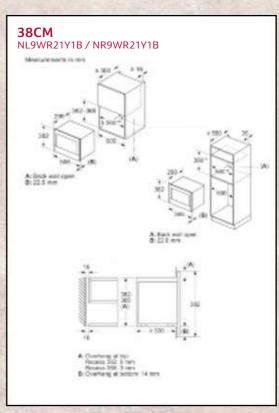


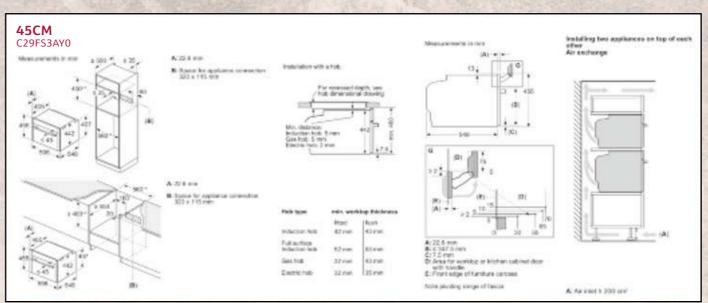














Open for fresh designs



Brushed Bronze



Grey



Silver



Personalise your hob and hood with easily interchangeable Flex Design Trim, available in four distinctive colours, to coordinate with your oven, coffee machine and your Twist Pad Flex[®].



Glass Draft Hoods Flex Design

Seamless Hob Installation

Celebrate your kitchen design with visual unity. Our Glass Draft Hood has been designed to be installed seamlessly with any of our Flex Design hobs in the corresponding 90cm or 80cm width.

Ambient Light

The passionate cook's perfect must-have. Our Glass Panel with Illumination is unobtrusive so it will never divert attention from the peaceful view into your open plan kitchen or living area. Connect your Glass Draft Hood with the Home Connect app and choose from endless colours for the edge of your Glass Panel. Then treat yourself to a unique cooking experience every time with your choice of individual lighting.



Your Guide To Single Appliance Flex Design



Flex Induction Hobs

Flex Design pack includes Side Trims for Induction Hobs. The Twist Pad Flex® is required and has to be ordered separately.

Tiex besign pack includes side Timis for Induc							
STEP 1 CHOOSE YOUR FLEX INDUCTION HOB							
Collection	Size	Hob Type	Model Number				
N90	90cm	3 Flex zones, frying sensor.	T69YYX4C0				
N90	90cm	2 Flex zones, 32cm triple zone, frying sensor.	T69YYV4C0				
N90	80cm	2 extended flex, frying sensor.	T68YYY4C0				
N90	60cm	2 extended flex, frying sensor.	T66YYY4C0				

STEP 2 CHOOSE YOUR FLEX DESIGN TRIM		STEP 3 CHOOSE YOUR TWIST PAD FLEX®		
Finish	Model Number	Finish	Model Number	
Anthracite Grey	Z9802PFAY0	Anthracite Grey	Z9801TWAY0	
Brushed Bronze	Z9802PFBY0	Brushed Bronze	Z9801TWBY0	
Deep Black	Z9802PFDY0	Deep Black	Z9801TWDY0	
Metallic Silver	Z9802PFMY0	Metallic Silver	Z9801TWMY0	

STEP 4
COMPLETED APPLIANCE

Model shown: T69YYV4C0 Flex Induction Hob Z9802PFBY0 Flex Design Trim Z9801TWBY0 Twist Pad Flex®

Glass Draft Hoods

Flex Design pack includes Side Trims for Glass Draft Hoods.

STEP 1 CHOOSE YOUR GLASS DRAFT HOOD							
Collection	Size	Hood Type	Model Number				
N90	90cm	Guided Air technology, Automatic Air Sensor, Clear Glass with Ambient Light	198WMM1Y7B				
N90	80cm	Guided Air technology, Automatic Air Sensor, Clear Glass with Ambient Light	I88WMM1Y7B				









Your Guide To Seamless Combination Flex Design

Side Trim - Induction Hob and Glass Draft Hood

Induction Hob installed with Glass Draft Hood with Seamless Combination trim.



GLASS DRAFT HOOD							
F->	1						
,	90cm HOB						
*							
E	0						

STEP 2 SUITABLE APPLIANCES

CHOOSE YOUR INDUCTION HOB*						
Collection	Size	Hob Type	Model Number			
N90	90cm	3 Flex zones, frying sensor.	T69YYX4C0			
N90	90cm	2 Flex zones, 32cm triple zone, frying sensor.	T69YYV4C0			
N90	80cm	2 extended flex, frying sensor.	T68YYY4C0			

CHOOSE YOUR GLASS DRAFT HOOD*						
Collection	Size	Hood Type	Model Number			
N90	90cm	Guided Air technology, Automatic Air Sensor, Clear Glass with Ambient Light	I98WMM1Y7B			
N90	80cm	Guided Air technology, Automatic Air Sensor, Clear Glass with Ambient Light	I88WMM1Y7B			

^{*}Please note you can combine 90cm Hob and Hood or 80cm hob and hood.

STEP 3 CHOOSE YOUR FLEX DESIGN TRIM

CHOOSE YOUR FLEX DESIGN TRIM				
Finish	Model Number			
Anthracite Grey	Z9302GLAY0			
Brushed Bronze	Z9302GLBY0			
Deep Black	Z9302GLDY0			
Metallic Silver	Z9302GLMY0			

PLUS REQUIRED INSTALLATION ACCESSORY SITS BENEATH APERTURE TO SUPPORT HOB AND HOOD PRODUCTS				
90cm Installation Accessory	Z92WWY9X2			
80cm Installation Accessory	Z92WWY8X2			

CHOOSE YOUR FINISH

Anthracite Grey

Brushed Bronze

Deep Black

Metallic Silver

STEP 4 CHOOSE YOUR TWIST PAD FLEX® SUMMARY ORDER... TO ACHIEVE THIS INSTALLATION ORDER THE FOLLOWING SUITE OF MODEL CODES

Model Number

Z9801TWAY0

Z9801TWBY0

Z9801TWDY0

Z9801TWMY0

To install a 90cm Induction Hob and 90cm Glass Draft Hood in Brushed

Bronze.

T69YYX4C0 Induction Hob
I98WMM1Y7B Glass Draft Hood
Z9302GLBY0 Flex Design Trim

Z92WWY9X2 Required Installation

Accessory

Z9801TWBY0 Twist Pad Flex®

Flex Design Hobs and Hoods Ranges

APPLIANCE TYPE	SIZES					
	90cm	80cm	70cm	60cm		
Flex Venting Hobs			NEW			
All black glass Flex Venting Hobs have: • Automatic Air Sensor • Extended Frying Sensor • All require side trims to		V68YYX4C0 • Venting hob • 2 Flex Zones & Extended Frying Sensor	• Venting hob • Extended Frying Sensor			
be ordered in chosen Flex Design finish V68YYX4C0 requires a Twist Pad Flex® to be ordered in chosen Flex Design finish.		V58YHQ4C0				
○ Home Connect		Venting hob Extended Frying Sensor				
Flex Induction						
Hobs						
All black glass Flex Induction Hobs have: • Hob-Hood Control	T69YYX4C0 • 3 x Flex Zones	T68YYY4C0 • 2 x Extended Flex		T66YYY4C0 • 2 x Extended Flex		
 Extended Frying Sensor All require Twist Pad Flex® and side trims to be ordered in chosen Flex Design finish 						
○ Home Connect	T69YYV4C0 • 2 x Flex Zones + 32cm triple zone					
Glass Draft						
Hoods						
All Glass Draft Hoods have: Guided Air Technology Automatic Air Sensor Clear Glass with Ambient						
Light • Hob-Hood control • Remote mountable motor up to 3m away						
○ Home Connect	• 2 x Flex Zones + 32cm triple zone	• 2 x Flex Zones + 32cm triple zone				
Angled Hood	NEW					
Appliance includes: • Automatic Air Sensor • Efficient Drive Motor • Touch Control • LED Lighting • Cooktop Based Hood Control						
○ Home Connect	D98IPT2Y5					

Clay Vanting	80СМ —				70СМ ——				
Flex Venting		V68YYX4C0 N90 V58YHQ4C0 N70		\/==\//10/					
Hobs		V68YYX40	CO N90	V58YHQ4	CO N70	V57YHQ4	+C0 N70		
Home Connect All Venting Hobs require a set of Flex				Twist Pad Flex® Zx Flex Zones Climate Control Extended Frying Appliance requir Flex® to be orde	sensor es Twist Pad	Twist Touch® Co Z x Combi Zone Auto-On Fan Extended Frying	u	Twist Touch® C 2 x Combi Zone Auto-On Fan Extended Fryin	T. C.
esign side trims to be orde rims are a standard size and n all 4 colours.		trim colour							
raii 4 colours.									
Finish Model	Number								
Anthracite Grey Z9080)2PFAY0								
Brushed Bronze Z9080)2PFBY0		Line.	- I		- 1			
Deep Black Z9080	02PFDY0								
Metallic Silver Z9080)2PFMY0								
KEY FEATURES									
Twist Pad Flex® required		•							
Integrated extractor		111	vole	11 le			• ovels		
Frying Sensor Favourite Button		11 le	rciS	I I le			evels •		
Automatic extraction		Fully sense	or based	Auto			o-On		
Number of Flex Induction zones		2							
Number of Combi Zone HOB FEATURES				2: Left 8	& Right	2: Left	& Right		
Number of individual zones		4		4			4		
Power Levels		17		17			17		
Power Boost				•			•		
Power Transfer		•		200	use.		· was		
Digital display / Adaptable Volume Count up Timer / Count down timer / Pau	so Eupstion	10		•/			/•		
Main on/off switch / Quick Start / Quick St		•/•/		•/•/			110		
Pan Recognition / Pan Boost	,,,,,,,,,,,,,,,,,,,,,,,,,,,,,,,,,,,,,,,	• / Via HC/Fav		• / Via HC/Fav			vourite Button		
Dish Categories / Setting Recommendation	ons	Via l	HC	Via	HC				
Keep Warm Function SAFETY FEATURES		Via HC/Favou	rite Button	Via HC/Favor	urite Button	Via HC/Favo	ourite Button		
Residual Heat Indicator / Wipe Protection	Function	•	/	•	/	1	•/		
Control Panel Lock / Safety Time Switch of		• /	•	• /	•	•	/•		
HOOD FEATURES									
Climate Control sensor Power levels		17 + 2 Ir		9 + 2 In	to a cit us	0.21	ntensive		
Automatic intensive revert setting		6 min		9 + 2 III			inutes		
Automatic or manual control / Interval op	eration	•/		• /			1.		
Automatic after running (extraction/recir	culation)	12/30	minutes	30 mi	nutes	30 m	ninutes		
Dishwasher safe grease filter cassette wit spillage collection	h	Yes - 200m	l capacity	Yes - 200n	nl capacity	Yes - 200	ml capacity		
Dishwasher safe spillage overflow collector	or	700ml c	apacity	700ml o	apacity	700ml	capacity		
Metal grease filter / Electronic grease filter		•/•		•/•			•/•		
saturation indicators PERFORMANCE / TECHNICAL INFORMATION	N HOR	50.0	(#/) 	10.00		37740			
Nominal voltage / Maximum power output		220-240	/ 7.400	220-240	7.400	220-24	0 / 7,400		
Electrical cable length	cm	11		11			10		
Rear left Induction zone	kW/mm	2.20	200×230	2.50	190x210	2.50	190x210		
Rear right Induction zone	kW/mm	2.20	200×230	2.50	190x210	2.50	190x210		
Front left Induction zone Front right Induction zone	kW/mm kW/mm	2.20	200×230 200×230	2.50 2.50	190x210 190x210	2.50 2.50	190x210 190x210		
Flex Induction / Combi Zone zone left	kW/mm	3.30	400×230	2.33	Jone 10	2.33	1201210		
Flex Induction / Combi Zone zone right	kW/mm	3.30	400×230						
Combi Zone left	kW/mm			3.60	380x210	3.60	380x210		
Combi Zone right Rear left / right zone – with Power Boost	kW/mm max. kW	3.70 /	3.70	3.60 3.70	380x210 / 3.70	3.60	380x210 /3.70		
Front left / right zone – with Power Boost	max. kW	3.70/		3.70			/3.70		
PERFORMANCE / TECHNICAL INFORMATI	ON – EXTRACTOR								
extractor energy efficiency rating		A B		A C	3	A G	В		
Extraction Rate in m³/h¹,2							V9312		
Ducted / Recirculating power level Minima Ducted / Recirculating power level Maxim		154 / 500 /		154 / 500 /			/ 117 / 487		
Ducted / Recirculating power level Maxim Ducted / Recirculating power level Intensi		622 /		622 /			/ 48/ / 595		
Noise level (sound power) based on dB		0227		0.227	noMB1	JEZ	mc=80%		
Ducted / Recirculating power level Minimu		42 /		42 /			/41		
Ducted / Recirculating power level Maxim		69 /		69 /			/68		
Ducted / Recirculating power level Intensi	ve	74 /			74/72 74/72 170 170				

¹ Air flow and noise declarations made in line with CECED Code Of Conduct. ²Measured according to EN61591 on largest pipe diameter. ³Sound power measured according to EN60704-3 on largest pipe diameter.

Flex Induction Hobs

• All models feature **Home** Connect.



5" Full Touch colour display with Dish Categories

Power Move / Power Boost / PowerTransfer

Number of Flex Induction zones Extended Flex Induction Zone Number of Combi Induction zones

Number of individual zones Digital display / Adaptable Volume

Quick-Off Function / Pause Function

Timer with automatic switch off for each zone

PERFORMANCE / TECHNICAL INFORMATION

Rear right Flex Induction zone - power

Front right Flex Induction zone - power

KEY FEATURES Twist Pad Flex® required Hob Hood Control

Favourite Button Smart Hood Automatic Frying Sensor

Pan Boost

FEATURES

Count up Timer Quick Start Restart Function Energy Consumption Display Main on/off switch

Pan Recognition Demo Mode Keep Warm Function SAFETY FEATURES Residual Heat Indicator

Control Panel Lock Safety Time Switch off Wipe Protection Function

Nominal voltage Maximum power output Electrical cable length Plug & Play with GB plug Rear left Flex Induction zone - power

Rear left zone power

Rear right zone power Rear Centre zone power Front Centre zone power Front left Flex Induction zone - power

Front left zone power

Front right zone power Flex Induction Zone left power Flex Induction Zone right power Extended Flex Induction rear left - power Extended Flex Induction rear right - power

Combi Zone left power Combi Zone right power Rear left zone with Power Boost

Rear right zone with Power Boost Rear Centre zone with Power Boost Front Centre zone with Power Boost

Front left zone with Power Boost

Front right zone with Power Boost

(max. kW)

(max. kW)

3.70

3.70

n			90СМ ————			
. 4	T69YYX4	C0 N90	T69YYV4	CO N70		
2	Twist Pad Flex® Flex Zones Hob Hood Control Extended Frying Sensor	C	Twist Pad Flex® 2 x Flex Zones & 32cm Tripl Hob Hood Control Extended Frying Sensor	e Zone		
				D) se		
	,	•		•		
ries		• HC	Via			
ries	7100	•	Vid			
		ettings	11 set			
		/ •	/ •			
	- Contract C	ourite Button 2	Via HC / Favo			
		<u> </u>	4	4		
		5				
		17 e Display / ●	1 Red / White			
	(10000000000000000000000000000000000000	Andrea Maria Angelia		Station when I do not be		
		•				
	9	•				
	Via HC / Fav	ourite Button	Via HC / Favo	purite Button		
ne		•: •:				
	•					
	(•	•	•		
ON						
V	220-240 11,100		220-			
cm		10	11			
kW/mm	2.20	200×230	2.20	200×230		
kW/mm						
kW/mm kW/mm	2.20	200×230	2.20	200×230		
kW/ mm	2.60,	300×240	2.20, 2.60, 3.30	210, 260, 320		
kW/ mm kW/mm	2.20	200×230	2.20	200×230		
kW/mm kW/mm	2.20	200×230	2.20	200×230		
kW/ mm	2.20	200,230	2,20	200,230		
kW/mm kW/mm	3.30 3.30	400×230 400×230	3.30 3.30	400×230 400×230		
kW/mm kW/mm	3.30	400x230	3.30	400x230		
r kW/mm						
kW/mm kW/mm						
(max. kW)		70	3.			
(max. kW) (max. kW)		70 70	3.1			
(max. kW)						
(max kW)	3	70	3	70		

3.70

80CM		60	см —	
T68YYY4C0	N90	T66YYY4	CO N70	
Twist Pad Flex® 2 x Extended Flex Zones Hob Hood Control Extended Frying sensor	Q	Twist Pad Flex® Extended Flex Hob Hood Control Extended Frying sensor	C	
. 10.			Skape -	
•			•	
•			•	
Via HC			a HC	
•			•	
• 11 setting	15		• ettings	
/•/•			/ ●	
Via HC / Favourit	e Button		ourite Button	
2			2	
			6-3	
4 17			4	
Red / White Dis	play / ●	17 Red / White Display / ●		
			•	
•		•		
•			•	
10				
•		•		
•			•	
Via HC / Favourit	e Button	Via HC / Fav	ourite Button	
•			•	
•			•	
•			•	
•			• '	
220-240	1	220	0-240	
7,400			400	
110		1	10	
2.20	200×230	2.20	190×230	
2.20	200×230	2.20	190×230	
2.20	200×230	2.20	190×230	
2.20	200×230	2.20	190×230	
3.30	400×230	3.30	380×230	
3.30	400×230	3.30	380×230	
3.30	300×300	3.30	300×300	
3.30	300×300	3.30	300×300	
2.20		3	.70	
3.70			3.70	
3.70 3.70		3	.70	
		3	.70	
			.70	

Glass Draft Hoods

• Installation can be Recirculated or Ducted out.



SPECIAL FEATURES

Climate Control Sensor

Filter Saturation Indicator

Automatic after running

NEFF Fresh Air (Interval operation)

Filter Service Position

Hob-hood control

Efficient Drive

FEATURES

Power levels

Lighting

Type of control

Energy Rating

Appliance width

Pipe outlet diameter

GB plug

Extraction Rate in m³/h^{3,4}

Power level 3 - ducted / recirculating

Intensive level 1 - ducted / recirculating

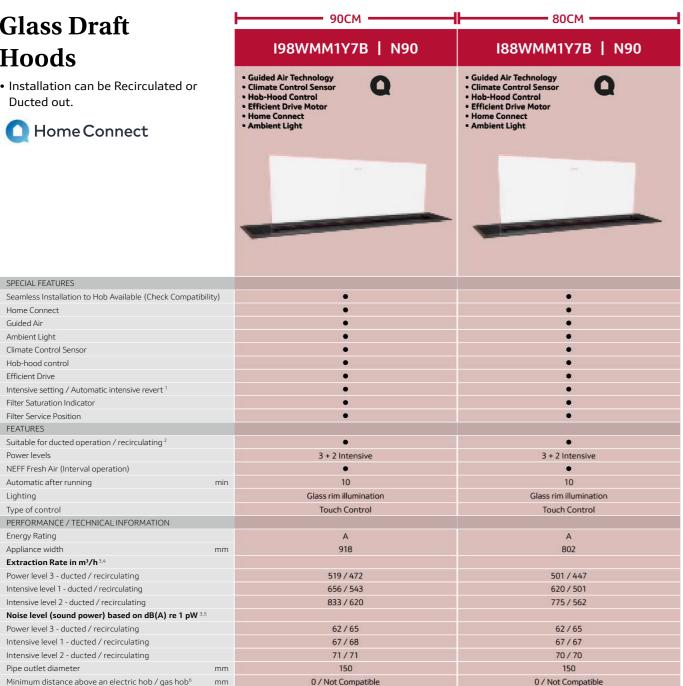
Intensive level 2 - ducted / recirculating

Power level 3 - ducted / recirculating

Intensive level 1 - ducted / recirculating

Intensive level 2 - ducted / recirculating

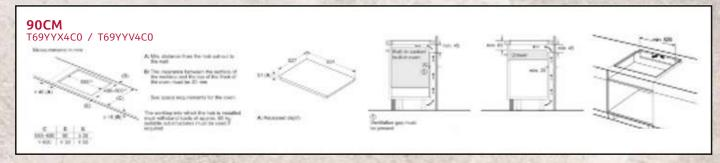
Guided Air Ambient Light

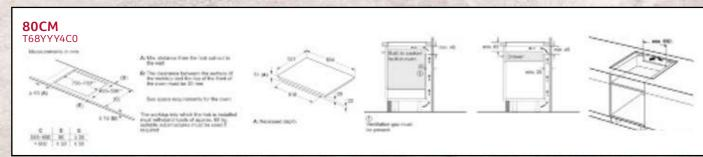


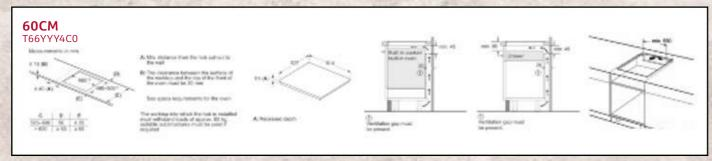
Angled Hood

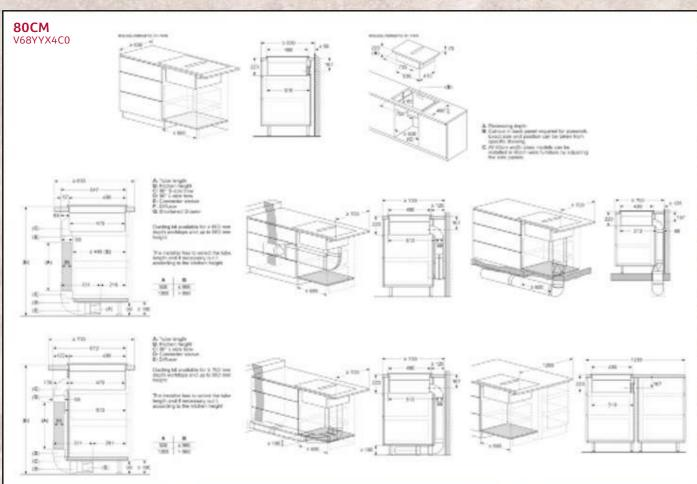


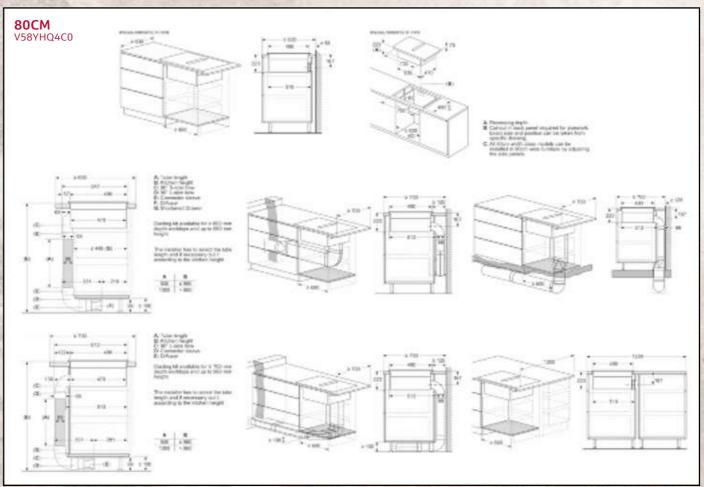
NEFF Collection Hobs and Hoods

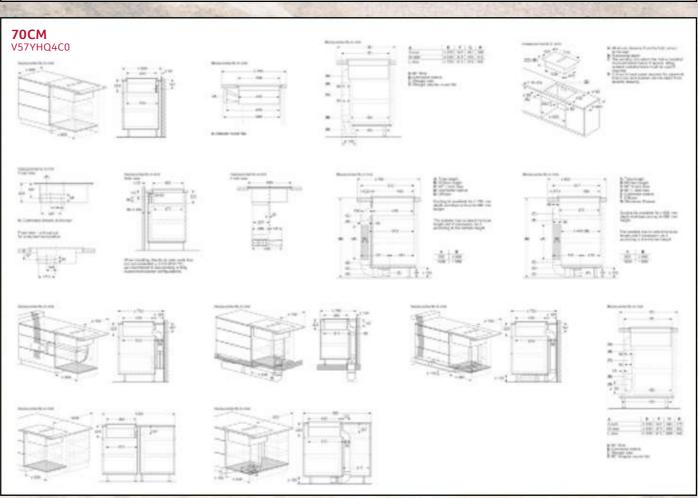




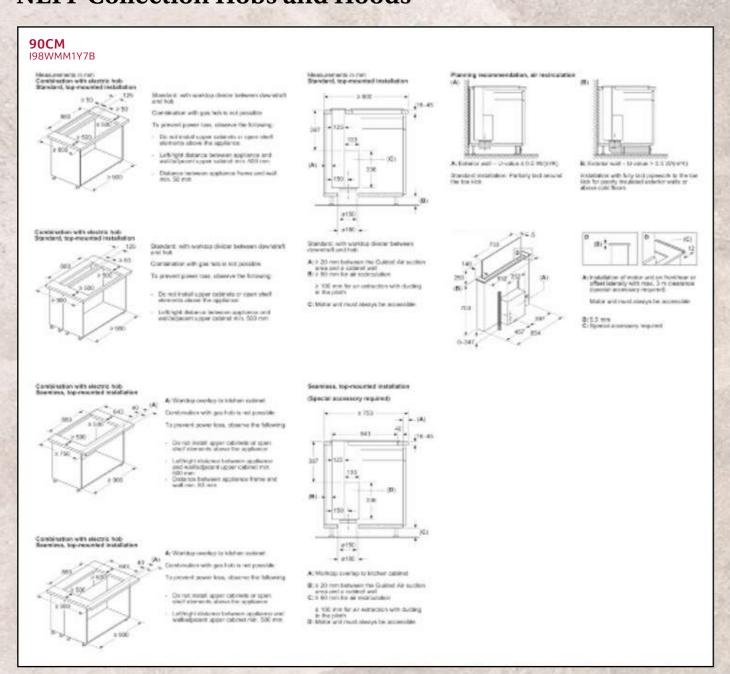


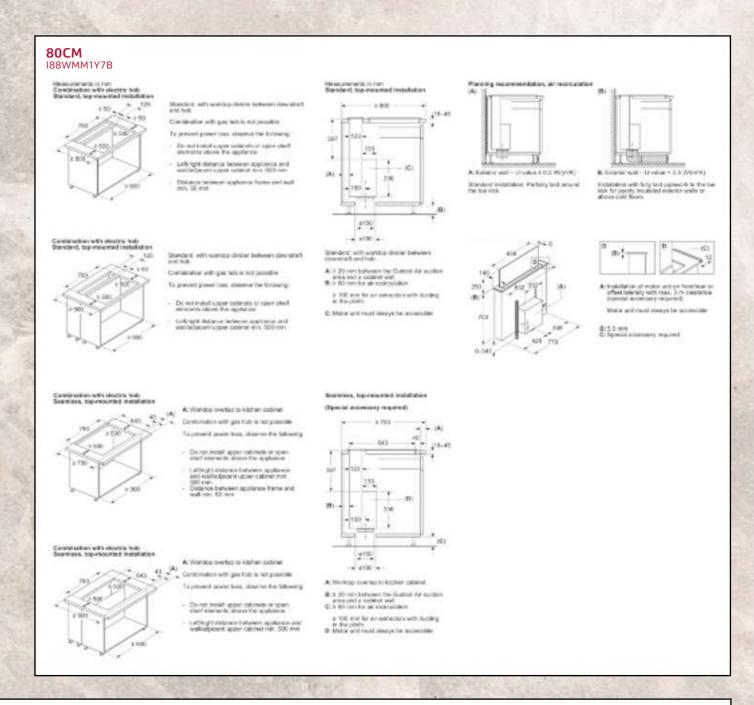





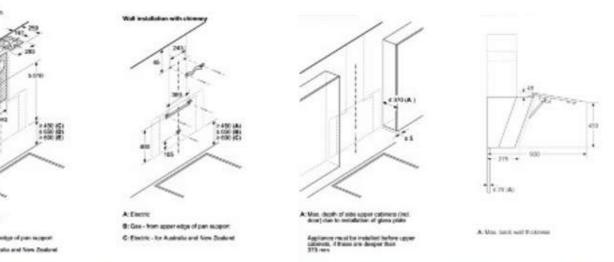


NEFF Collection Hobs and Hoods











Dishwashers

As this is a built in product there are no Flex Design kits to order.



FULLY INTEGRATED 60cm DISHWASHERS



S199ZB802E

- Intelligent
- Zeolith
- 8 programmes
- Gap Illumination
- Door Open assist
 Vario Hinge 81.5cm height



S299ZB802E

- Intelligent
- Zeolith
- 8 programmes Gap Illumination
- Door Open assist
- Vario Hinge 86.5cm height

6

60cm	ZEOLITH —				
Fully Integrated	S299ZB802E N90	S199ZB802E N90			
Dishwashers	• Vario Hinge - 86.5cm height	Flex 3 baskets Vario Hinge - 81.5cm height Zeolith Technology Intelligent programme Gap Illumination TFT display			
Control panel colour	Black	Black			
Height (cm) / Hinge type DESIGN FEATURES	86.5 / Vario Hinge	81.5 / Vario Hinge			
Drying system	Zeolith / Open Dry	Zeolith / Open Dry			
Home Connect Wi-Fi connectivity	•	•			
Control panel type	Touch control + TFT	Touch control + TFT			
Basket description	Flex 3	Flex 3			
Flex Cutlery Drawer (3rd loading level) Status indicator	Flex Cutlery Drawer (Retrofit) Gap Illumination (White)	Flex Cutlery Drawer (Retrofit) Gap Illumination (White)			
Door open assist	Gap illumination (write)	Gap illumination (vviite)			
Glass care technology	•	•			
Anti-slip protection / stemware support upper basket	•/•	•/•			
Adjustable upper basket ⁶	Rack Matic 3-stage	Rack Matic 3-stage			
Number of flip tines in upper / lower basket	6/8	6/8			
Cup shelves upper / lower baskets	2/2	2/2			
Cutlery holder lower basket	*****				
Largest loadable dish upper ⁷ / lower basket (cm)	29/33	27/30			
Aqua sensor Real-time clock	•	•			
Start delay time max hours	24	24			
Emotion light (interior lighting)	•	•			
End of cycle indicator	Acoustic	Acoustic			
Salt / Rinse aid light indicator / Self cleaning filter system	●/●/●	●/●/●			
Flood protection system	Aqua Stop	Aqua Stop			
Safety features	Door lock	Door lock			
PROGRAMMES / FUNCTIONS List of programmes	Intelligent 40 °C, Eco 50 °C, Auto 45-65 °C, Chef 70 °C, Classic 60 °C, Glass 40 °C, Silence 50 °C, Favourite, Easy Clean	Intelligent 40 °C, Eco 50 °C, Auto 45-65 °C, Chef 70 °C, Classic 60 °C, Glass 40 °C, Silence 50 °C, Favourite, Easy Clean			
A Library II	Remote Start, Extra Shine, Power Zone, Extra Hygiene,	Remote Start, Extra Shine, Power Zone, Extra Hygiene,			
Additional special options	Extra Speed	Extra Speed			
TECHNICAL SPECIFICATIONS					
Reference programme for measurements	Eco 50 ℃	Eco 50 °C			
Energy efficiency class ¹ Energy ² / water ³ kWh / litres	B 64/9	B 64/9			
Energy ² / water ³ kWh / litres Load capacity (place settings)	13	13			
Programme duration ⁴ h:min	3:35	3:35			
Noise level dB (A) re 1 pW	40	40			
Noise efficiency class	B (В			
Noise level (silence programme) dB (A) re 1 pW	39	39			
Length of electrical supply cord cm	175	175			
Length inlet / outlet hose cm	165/190	165/190			
Maximum height for installation mm	925	875			
Maximum height adjustability feet mm Maximum width for installation mm	60 600	60 600			
Height of the product mm	865	815			
Width / Depth of the product mm	598 / 550	598 / 550			
Net weight / Gross weight kg	49/51	47/49			
Water softener ⁵	•	•			
Maximum accepted water hardness °DH	50	50			
Maximum temperature for water intake °C	60	60			
Interior cavity	Stainless steel	Stainless steel			
Included accessories	Steam protection plate, Decorative strips (stainless steel)	Steam protection plate, Decorative strips (stainless steel)			

All of our dishwashers have Aqua Stop water protection, detergent aware, Dosage Assist and a door lock as standard. All NEFF dishwashers are suitable for use with doors from 2.5kg-8.5kg apart from SlimLine S875HKX20G (2.5kg to 7.5kg) and VarioHinge models S195HCX26G and S295HCX26G (4.5kg to 11.0kg) if the correct door springs are installed.

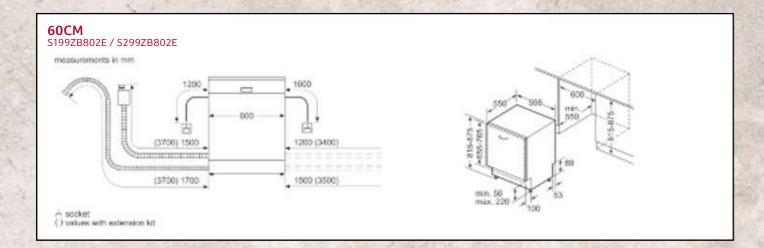
¹On an energy-efficiency class scale from A to G.
²Energy consumption in kWh/100 operating cycles (using Eco programme).
³Water consumption in litres/operating cycle (using Eco programme).
⁴Duration of Eco programme.
⁵We would recommend our dishwashers are connected to the mains water supply where possible. However, they may also be connected to an external water softener as long as the

water softener produces softened water of less than 1.1 mmo/litre (7.0°e) and the water softener in the appliance is turned off. Please contact product advice for further information. Water pressure required: 0.5-10 Bar. Flow rate: 10 litres per minute. Inlet valve connected directly to ¾"screwed joint.

6 Adjustable upper basket is 2-stage Rackmatic™ when Flex 3rd Basket is installed.

7 Largest loadable dish height in upper basket will be smaller when Flex 3rd Basket is installed.

NEFF Collection Dishwasher



Flex Design Appliances

Ovens & Compacts

EX DESI	GN OVEN RANGI	E – N90 FULL TOUCH 3 - 6.8" FULL TOUCH TFT DISPL/		OL	
ollection	Display Size	Flex Design Oven description	No of Functions	Steam	Model Coc
N90	Full Touch 3	Slide and Hide® Single Pyrolytic Oven with Vario Steam®	20	Vario Steam®	B69VY7MY0
N90	Full Touch 3	Slide and Hide® Single Pyrolytic Oven	14		В69СҮ7МҮ
N90	Full Touch 3	Slide and Hide® Single Oven with Intensive Steam	23	Intensive	B69FY5CX
N90	Full Touch 3	Compact Oven with Intensive Steam	23	Intensive	C29FY5CX
N90	Full Touch 3	Compact Oven with Microwave	20		C29MY7MY
N90	Full Touch 3	Compact Coffee Machine - Left Hinged Door	11		CL9TX11X
EX DESI	GN OVEN RANGI	E – N90 FULL TOUCH 2 - 4.1" FULL TOUCH TFT DISPLA	AY		
llection	Display Size	Flex Design Oven description	No of Functions	Steam	Model Cod
N90	Full Touch 2	Slide and Hide® Single Pyrolytic Oven with Vario Steam®	21	Vario Steam®	B69VS7MY0
N90	Full Touch 2	Slide and Hide® Single Pyrolytic Oven	14		B69CS7MY0
N90	Full Touch 2	Slide and Hide® Single Oven with Intensive Steam	24	Intensive	B69FS5CY0
N90	Full Touch 2	Compact Oven with Intensive Steam	23	Intensive	C29FS3AY(
N90	Full Touch 2	Compact Oven with Microwave	20		C29MS7KY
EX DESI	GN OVEN RANGI	E – N70 FULL TOUCH 1 - 3.7" FULL TOUCH TFT DISPLA	AY		
llection	Display Size	Flex Design Oven description	No of Functions	Steam	Model Co
N70	Full Touch 1	Slide and Hide® Single Pyrolytic Oven	14		B59CR7KY0
N70	Full Touch 1	Compact Oven with Microwave	16		C29MR21Y0
N70	Full Touch 1	38cm Microwave Oven - Left Hinged Door			NL9WR21Y1
N70	Full Touch 1	38cm Microwave Oven - Right Hinged Door			NR9WR21Y
00/N70 I	FLEX DESIGN DR	AWER RANGE			
llection	Flex Design Dra	wer Range			Model Cod
N90/70	14cm Vacuum Drav	ver			N29XA11Y
N90/70	14cm Warming Dra	wer			N29HA11Y1
N90/70	29cm Warming Dra	wer			N39HA11Y1
N90/70 14cm Warming Drawer for Seamless Combination with Coffee Centre only					N29HA11Y

Colour Coordinated Flex Design Side Trims and Handles

FLEX DESIGN TRIMS FOR SINGLE APPLIANCE - OVENS, COFFEE MA When installing an individual appliance and not combining seamlessl			ndel rodes		
Pack Contents	Length of Trim	Anthracite Grey	Brushed Bronze	Deep Black	Metallic Silver
2 x Side Trims and 1 x Handle for use with 60cm NEFF Collection Single ovens	60cm	Z9060AY0	Z9060BY0	Z9060DY0	Z9060MY0
2 x Side Trims and 1 x Handle for use with 45cm NEFF Collection Compact Ovens	45cm	Z9045AY0	Z9045BY0	Z9045DY0	Z9045MY0
2 x Side Trims for use with 45cm NEFF Collection Coffee Machine	45cm	ZC045AY0	ZC045BY0	ZC045DY0	ZC045MY0
2 x Side Trims for 38cm Microwaves	38cm	Z9038AY0	Z9038BY0	Z9038DY0	Z9038MY0
2 x Side Trims for use with 14cm NEFF Collection Drawers	14cm	Z9014AY0	Z9014BY0	Z9014DY0	Z9014MY0
2 x Side Trims for use with 29cm NEFF Collection Drawer	29cm	Z9029AY0	Z9029BY0	Z9029DY0	Z9029MY0
Optional Accessory					
Colour coordinated Twist Pad Flex® - Optional Accessory for ovens in the Full Touch 3 - 6.8" TFT screen size only	Twist Pad Flex®	Z9801TWAY0	Z9801TWBY0	Z9801TWDY0	Z9801TWMY0
FLEX DESIGN TRIMS FOR SEAMLESS COMBINATION INSTALLATION If ordering to install seamlessly you need to order from these model of		OFFEE MACH	INE AND DRA	WERS	
Pack Contents	Length of Trim	Anthracite Grey	Brushed Bronze	Deep Black	Metallic Silver
2 x Side Trims and 1 x Handle for 60cm Seamless Combination Installations	60cm	Z9060AY0	Z9060BY0	Z9060DY0	Z9060MY0
2 x Side Trims to Install for the 60cm Seamless Combination of the Coffee machine and 14cm drawer - Coffee accessory also required	60cm	ZC060AY0	ZC060BY0	ZC060DY0	ZC060MY0
2 x Side Trims and 1 x Handle for 75cm Seamless Combination Installations	75cm	Z9075AY0	Z9075BY0	Z9075DY0	Z9075MY0
2 x Side Trims and 1 x Handle for 88cm Seamless Combination Installations	88cm	Z990AAY0	Z990ABY0	Z990ADY0	Z990AMY0
2 x Side Trims and 2 x Handles for 90cm Seamless Combination Installations	90cm	Z990BAY0	Z990BBY0	Z990BDY0	Z990BMY0
2x Side Trims and 1 x Handle for use with 98cm Seamless Combination Installations	98cm	Z9098AY0	Z9098BY0	Z9098DY0	Z9098MY0
2 x Side Trims and 2 x Handles for 105cm Seamless Combination Installations	105cm	Z9105AY0	Z9105BY0	Z9105DY0	Z9105MY0
2 x Side Trims and 2 x Handles for use with 120cm Seamless Combination - Full Installation Details in guide. 120A Installation Combinations	120cm	Z912AAY0	Z912ABY0	Z912ADY0	Z912AMY0
2x Side Trims and $2x$ Handles for use with 120cm Seamless Combination - Full Installation Details in guide. 120B Installation Combinations	120cm	Z912BAY0	Z912BBY0	Z912BDY0	Z912BMY0
REQUIRED ACCESSORIES FOR SPECIFIC INSTALLATIONS - COFFEE	MACHINE AN	ND OVENS			
Pack Contents	Model Numl	ber			
Coffee Accessory	ZC060TY0				
Intermediate Platform - Required when installing an oven on top of an oven	Z11SZ00X1				
Optional Accessory					
Colour coordinated Twist Pad Flex® - Optional Accessory for ovens in the Full Touch 3 - 6.8" TFT screen size only	Z9801TWAY() Z9801TV	VBYO Z980	01TWDY0 Z	29801TWMY0

Flex Design Appliances

Hobs, Hoods & Dishwashers

FLEX DESIGN HOB RANGE					
Hob Width Size	Collection	Flex Design Flex Induction Hob - All with Twist Pad Flex® Control	Colour	Home Connect	Model Code
90cm	N 90	3 x Flex Zones, Frying Sensor	Black Glass	Yes	T69YYX4C0
90cm	N 90	2 x Flex + 32cm Triple Zone, Frying Sensor	Black Glass	Yes	T69YYV4C0
80cm	N 90	2 x Extended Flex, Frying Sensor	Black Glass	Yes	T68YYY4C0
60cm	N 90	2 x Extended Flex, Frying Sensor	Black Glass	Yes	T66YYY4C0
Hob Width Size	Collection	Venting Hob	Colour	Home Connect	Model Code
80cm	N 90	2 x Flex Induction, Extended Frying Sensor, Twist Pad Flex® Control	Black Glass	Yes	V68YYX4C0
80cm	N 70	2 x Combi Zone, Extended Frying Sensor, Twist Touch® control	Black Glass	Yes	V58YHQ4C0
70cm	N 70	2 x Combi Zone, Extended Frying Sensor, Twist Touch® control	Black Glass	Yes	V57YHQ4C0

FLEX DESIGN HOOD RANGE						
Hood Width Size	Collection	Flex Design Glass Draft Hood	Colour	Home Connect	Model Code	
90cm	N 90	Guided Air technology, Ambient Light, Touch control	Clear Glass	Yes	I98WMM1Y7B	
80cm	N 90	Guided Air technology, Ambient Light, Touch control	Clear Glass	Yes	I88WMM1Y7B	
Hood Width Size	Collection	Angled Hood	Colour	Home Connect	Model Code	
90cm	N 90	Automatic air sensor, cooktop-based Hood Control	Black Glass	Yes	D98IPT2Y5	
NEFF COLLECTION DISHWASHER RANGE						
Size	Collection	Dishwasher Highlights	Colour	Home Connect	Model Code	
60cm Fully Integrated	N 90	Zeolith, Gap Illumination, Vario Hinge 81.5cm height	Black Glass	Yes	S199YB801E	
60cm Fully Integrated	N 90	Zeolith, Gap Illumination, Vario Hinge 86.5cm height	Black Glass	Yes	S299YB801E	

Colour Coordinated Flex Design Side Trims and Handles

FLEX DESIGN TRIMS - HOBS							
Pack Contents	Anthracite Grey	Brushed Bronze	Deep Black	Metallic Silver			
Colour coordinated Twist Pad Flex® - required for Flex Design Induction hobs	Z9801TWAY0	Z9801TWBY0	Z9801TWDY0	Z9801TWMY0			
2x colour coordinated Flex Design Side Trims required for use with all Flex design Induction hobs including Venting Hob	Z9802PFAY0	Z9802PFBY0	Z9802PFDY0	Z9802PFMY0			
FLEX DESIGN TRIMS - HOODS							
Pack Contents	Anthracite	Brushed	Deep	Metallic Silver			
	Grey	Bronze	Black	Metallic Silver			
2 x Glass Draft Side Trims	Z5802GLAY0	Z5802GLBY0	Z5802GLDY0	Z5802GLMY0			
2 x Glass Draft Side Trims Optional colour coordinated Flex Design Trims for Seamless Installation linking Flex Design Hobs to Flex Design GlassDraft Extractor	,						

